





FROM THE EQUITY DESK

Monthly Outlook

Summary

- Asia ex Japan equities rose by 4.8% in USD terms in July, outpacing global equities. Hopes for monetary and fiscal stimulus led to strong buying of Asian equities.
- Thailand was the strongest performing market over the month. The central bank's easy monetary policy stance, along with the government's development of planned Mass Rapid Transit lines, has helped boost domestic activity and sentiment.
- Indonesia also did well, buoyed by the passage of the tax amnesty law in late June. Better-than-expected trade data and auto sales boosted domestic demand orientated sectors.
- Elsewhere in ASEAN, Malaysia and Singapore were the biggest laggards. Appetite for Malaysian equities was curbed by weaker oil prices and a fresh lawsuit against the 1Malaysia Development Berhad (1MDB) fund. In Singapore, an offshore marine company filed for liquidation, re-igniting concerns about credit risk in the sector.
- Taiwan and Korea outperformed, led by a resilient technology sector. Conversely, Chinese and Hong Kong stocks ended the month mixed, with energy stocks underperforming the telecom and auto sectors.
- The Asia ex Japan index remains attractively valued for long-term investors. Asia is ultimately a net beneficiary of lower commodity prices and governments appear willing to act on reforms and infrastructure investment.

India offers the best medium-term investment returns, in our view, premised on steady policy reform. While China's path to reform is non-linear and requires difficult compromises, selected opportunities remain.

Asian Equity

Market Review

• Asia ex Japan equities extended their rally into July MSCI Asia ex Japan rose by 4.8% in USD terms in July, outperforming global equities by 0.6%. Hopes for monetary and fiscal stimulus led to strong buying of local equities. July also saw some global rotation back to Asian equities given the prospect of more conventional monetary easing and a number of reformist governments in place which contrasted with slower growth in the western world and increasing political risk.

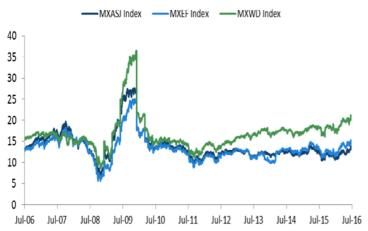
1-Year Market Performance of MSCI Asia ex Japan versus Emerging Markets versus All Country World Index



Source: Bloomberg, 31 July 2016. Returns are in USD. Past performance is not necessarily indicative of future performance.



MSCI Asia ex Japan versus Emerging Markets versus All Country World Index Price-to-Earnings



Source: Bloomberg, 30 July 2016. Returns are in USD. Past performance is not necessarily indicative of future performance.

• Thailand and Indonesia outperformed

Thailand was the strongest performing market during the month with MSCI Thailand returning 7.3% in USD terms. Muted inflationary pressure has allowed the central bank to maintain an easy monetary policy stance, while the military-led government has accelerated development of planned Mass Rapid Transit lines, helping to boost domestic activity and sentiment. Elsewhere in ASEAN, Indonesian equities were buoyed by the passage of the tax amnesty law in late June, while better than expected trade data and auto sales helped boost domestic demand orientated sectors.

• Malaysia and Singapore were the biggest laggards

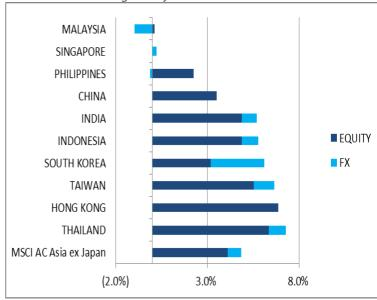
Conversely, there was little demand for Malaysian equities given weaker oil prices over the month and a fresh civil lawsuit raised by the US against Malaysia's troubled 1Malaysia Development Bhd (1MDB) fund. The Malaysian ringgit depreciated by 1% against the US dollar. MSCI Singapore rose a mere 0.2%, held back largely by bank stocks as a local offshore marine company filed for liquidation, re-igniting concerns about lingering credit risk.

Taiwan and Korea buoyed by technology sector; China and Hong Kong mixed

MSCI Taiwan and Korea outperformed, finishing up 6.6% and 6.1% in USD terms respectively. Resilient prices in technology memory markets, less bad guidance from Apple and a stronger Japanese yen helped boost demand for technology stocks including benchmark heavyweights Samsung Electronics and TSMC. Chinese and Hong Kong stocks had a mixed month with energy stocks witnessing some profit taking, while telecoms and auto sectors saw strong demand.

MSCI AC Asia ex Japan Index

For the month ending 31 July 2016

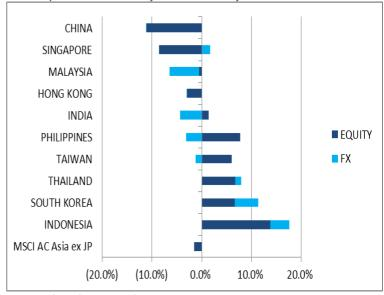


Source: Bloomberg, 31 July 2016

Note: Equity returns are single country MSCI indexes and are in local currencies while FX and MSCI Asia ex Japan returns are in USD. Returns are based on historical prices. Past performance is not necessarily indicative of future performance.

MSCI AC Asia ex Japan Index

For the period from 31 July 2015 to 31 July 2016



Source: Bloomberg, 31 July 2016

Note: Equity returns are single country MSCI indexes and are in local currencies while FX and MSCI Asia ex Japan returns are in USD. Returns are based on historical prices. Past performance is not necessarily indicative of future performance.



Market Outlook

Asia ex-Japan markets should outperform global emerging market peers, led by India

The recent resurgence of interest in Asia globally does not come as a surprise to us and despite the recent rally we continue to see good value in Asia ex-Japan equities for longterm investors. Asia still has considerable room at both the monetary and fiscal levels to stimulate economies if needed and governments appear willing to act on reforms and infrastructure investment. We continue to advocate that Asia is ultimately a net beneficiary of lower-for-longer commodity prices and that this is starting to filter through into investment. India remains our biggest overweight stance as we believe it offers the best structural growth profile in Asia over the medium term. Near term, optimism has picked up ahead of key parliamentary debates on the much-anticipated GST bill. Victories by the BJP in recent state elections have bolstered its position in the upper house, and should lead to a more productive legislative environment. We continue to favour domestic demand oriented consumer, healthcare and private banks within the country.

• Remain selective in China

China's attempt to transition to a consumption led economy has been fraught with pitfalls. Resorting to long–favoured fixed asset investment to maintain economic growth has led to financial leverage rising from already alarming levels. We note moves by regulators to further tighten up the wealth management space, something that is long overdue. We continue to favour stocks in "new economy" sectors of healthcare, environment and internet.

• A mixed bag in developed Asia

In Korea, the agreement with the US on terminal high-altitude area defense (THAAD) deployment will create some near term headwinds, especially for sectors benefiting from stronger Chinese demand, but we believe this will prove temporary. There have been concerns that the fallout from the UK's decision to leave the European Union could spell the reversal of globalisation and thus more pressure on export dependent economies. While this is feasible we don't see this happening for intra-Asian trade which continues to increase at pace and we expect Korea will continue to be a major beneficiary.

Taiwan has recently seen a revival in demand for technology stocks while domestic orientated and textile stock performance continues to languish. We continue to focus on technology leaders and stocks in niche areas that are less threatened by competitive pressures from China's technology industry. We are also on the lookout for stocks that will benefit from long-term structural technology trends such as virtual reality and automation.

Hong Kong and Singapore both face multiple headwinds in the form of higher US interest rates, a slowing Chinese economy, potential property price correction and oil and gas related exposure of the banking sector. Hence, we prefer companies with regional business models and long-term growth.

Favour Thai, Indonesian and Philippine equities but mindful of valuations

The majority of ASEAN markets have performed well throughout the year, rebounding from heavily oversold levels as fears over US rate hikes have subsided and domestic stimulus efforts have supported activity. We continue to favour Thai, Indonesian and Philippine equities but are mindful that some stock prices have increased significantly ahead of earnings and this has implications for our stock selection. The Philippine economy continues to witness strong growth and we see good credit availability driving investment and earnings, hence we have continued to add to our positions there. We maintain a zero weight to Malaysian equities.

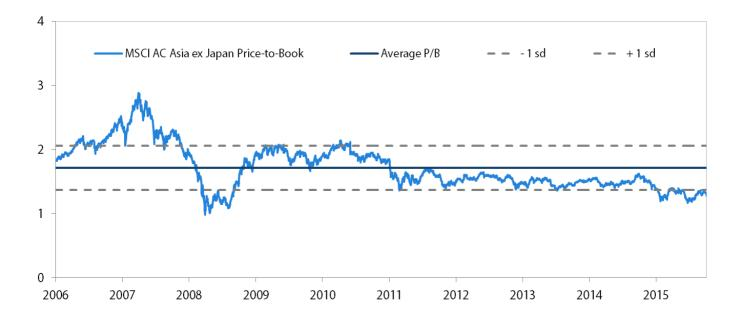


Appendix

MSCI AC Asia ex Japan Price-to-Earnings



MSCI AC Asia ex Japan Price-to-Book



Source: Bloomberg, 31 July 2016. Ratios are computed in USD. The horizontal lines represent the average (the middle line) and one standard deviation on either side of this average for the period shown. Past performance is not necessarily indicative of future performance.



Important Information

This document is prepared by Nikko Asset Management Co., Ltd. and/or its affiliates (**Nikko AM**) and is for distribution only under such circumstances as may be permitted by applicable laws. This document does not constitute investment advice or a personal recommendation and it does not consider in any way the suitability or appropriateness of the subject matter for the individual circumstances of any recipient.

This document is for information purposes only and is not intended to be an offer, or a solicitation of an offer, to buy or sell any investments or participate in any trading strategy. Moreover, the information in this material will not affect Nikko AM's investment strategy in any way. The information and opinions in this document have been derived from or reached from sources believed in good faith to be reliable but have not been independently verified. Nikko AM makes no guarantee, representation or warranty, express or implied, and accepts no responsibility or liability for the accuracy or completeness of this document. No reliance should be placed on any assumptions, forecasts, projections, estimates or prospects contained within this document. This document should not be regarded by recipients as a substitute for the exercise of their own judgment. Opinions stated in this document may change without notice.

In any investment, past performance is neither an indication nor guarantee of future performance and a loss of capital may occur. Estimates of future performance are based on assumptions that may not be realised. Investors should be able to withstand the loss of any principal investment. The mention of individual stocks, sectors, regions or countries within this document does not imply a recommendation to buy or sell.

Nikko AM accepts no liability whatsoever for any loss or damage of any kind arising out of the use of all or any part of this document, provided that nothing herein excludes or restricts any liability of Nikko AM under applicable regulatory rules or requirements.

All information contained in this document is solely for the attention and use of the intended recipients. Any use beyond that intended by Nikko AM is strictly prohibited.

Japan: The information contained in this document pertaining specifically to the investment products is not directed at persons in Japan nor is it intended for distribution to persons in Japan. Registration Number: Director of the Kanto Local Finance Bureau (Financial Instruments firms) No. 368 Member Associations: The Investment Trusts Association, Japan/Japan Investment Advisers Association/Japan Securities Dealers Association.

United Kingdom and rest of Europe: This document constitutes a financial promotion for the purposes of the Financial Services and Markets Act 2000 (as amended) (FSMA) and the rules of the Financial Conduct Authority (the FCA) in the United Kingdom (the FCA Rules).

This document is communicated by Nikko Asset Management Europe Ltd, which is authorised and regulated in the United Kingdom by the FCA (122084). It is directed only at (a) investment professionals falling within article 19 of the Financial Services and Markets Act 2000 (Financial Promotions) Order 2005, (as amended) (the Order) (b) certain high net worth entities within the meaning of article 49 of the Order and (c) persons to whom this document may otherwise lawfully be communicated (all such persons being referred to as relevant persons) and is only available to such persons and any investment activity to which it relates will only be engaged in with such persons.

United States: This document is for information purposes only and is not intended to be an offer, or a solicitation of an offer, to buy or sell any investments. This document should not be regarded as investment advice. This document may not be duplicated, quoted, discussed or otherwise shared without prior consent. Any offering or distribution of a Fund in the United States may only be conducted via a licensed and registered broker-dealer or a duly qualified entity.

Singapore: This document is for information only with no consideration given to the specific investment objective, financial situation and particular needs of any specific person. You should seek advice from a financial adviser before making any investment. In the event that you choose not to do so, you should consider whether the investment selected is suitable for you

Hong Kong: This document is for information only with no consideration given to the specific investment objective, financial situation and particular needs of any specific person. You should seek advice from a financial adviser before making any investment. In the event that you choose not to do so, you should consider whether the investment selected is suitable for you. The contents of this document have not been reviewed by the Securities and Futures Commission or any regulatory authority in Hong Kong.

Australia: Nikko AM Limited ABN 99 003 376 252 (**Nikko AM Australia**) is responsible for the distribution of this information in Australia. **Nikko AM Australia** holds Australian Financial Services Licence No. 237563 and is part of the Nikko AM Group. This material and any offer to provide financial services are for information purposes only. This material does not take into account the objectives, financial situation or needs of any individual and is not intended to constitute personal advice, nor can it be relied upon as such. This material is intended for, and can only be provided and made available to, persons who are regarded as Wholesale Clients for the purposes of section 761G of the Corporations Act 2001 (Cth) and must not be made available or passed on to persons who are regarded as Retail Clients for the purposes of this Act. If you are in any doubt about any of the contents, you should obtain independent professional advice

New Zealand: Nikko Asset Management New Zealand Limited (Company No. 606057, FSP22562) is the licensed Investment Manager of Nikko AM NZ Investment Scheme and the Nikko AM NZ Wholesale Investment Scheme.

This material is for the use of researchers, financial advisers and wholesale investors (in accordance with Schedule 1, Clause 3 of the Financial Markets Conduct Act 2013 in New Zealand). This material has been prepared without taking into account a potential investor's objectives, financial situation or needs and is not intended to constitute personal financial advice, and must not be relied on as such. Recipients of this material, who are not wholesale investors, or the named client, or their duly appointed agent, should consult an Authorised Financial Adviser and the relevant Product Disclosure Statement or Fund Fact Sheet (available on our website www.nikkoam.co.nz).