



# How Japan can safeguard against US tariffs

There are options available during a crucial transitional period for Japan

# By Naomi Fink, Chief Global Strategist 16 January 2024

There is much uncertainty about future US policy, particularly regarding tariff measures that the US may impose on its trading partners. Rhetoric from the incoming US administration appears particularly directed at China, which is a trade partner to Japan and many other economies, large and small. Although the speed and extent to which tariffs will be implemented continue to keep markets guessing, it is helpful at this moment to examine the effects of tariff measures historically. Understanding how these measures and subsequent responses from trade partners have impacted the US economy may give us insight into the potential course of future actions of both the US and its trade counterparts.

## Why trade tariffs?

In collaboration with officials such as the US Trade Representative, tariffs are a relatively easy measure for the US president to implement by using Section 301 of the Trade Act of 1974. This can be done more quickly than gaining Congressional approval for other types of stimulus measures, especially considering that the US debt-to-GDP is nearing 120%. The optics of tariffs may also appear consistent with exceptionalist rhetoric such as "America First" as a seemingly quick-fix solution to protect US jobs and therefore household real incomes. However, the historical track record of major tariff measures fails to keep up with such intentions.

## The Tariff Act of 1930 fell short, in part due to the Great Depression

The US Tariff Act of 1930 raised average US tariffs on dutiable imports by 6% to increase surpluses for US businesses and farmers. Unfortunately, the measure was introduced at the start of the Great Depression, which was responsible for a large part of the subsequent economic slump. Numerous US trade partners retaliated against the tariffs at the time, leading to an overall decrease in US exports of 28%. Specifically, among countries that retaliated with their own tariffs, there was a decrease of up to 32%, according to Mitchener et al (2021)<sup>1</sup>. Indirect consequences of the trade war included the formation of competitive trade blocs among non-US nations, which further affected trade beyond the US. Moreover, tariffs were largely unsuccessful in protecting US jobs. US unemployment rose from 8% in 1930 to above 25% in 1932-1933 and did not return to pre-Depression levels until the Second World War.

<sup>&</sup>lt;sup>1</sup> Kris James Mitchener & Kevin Hjortshøj O'Rourke & Kirsten Wandschneider, 2022 <u>"The Smoot-Hawley Trade War,"</u> The Economic Journal, vol 132(647), pages 2500-2533



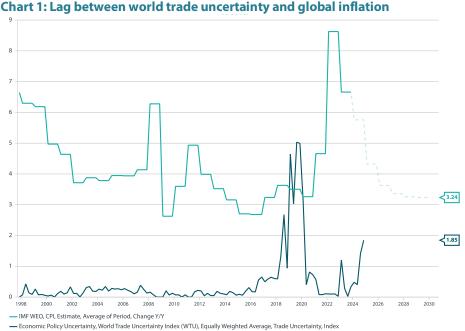
# US firms, consumers bore the cost in the more recent "America First" trade war

In 2018, the US once again enacted tariffs on its trade partners, particularly China, with the presumed aim of increasing the competitiveness of domestic producers and creating new US jobs. The US imposed tariffs of 10-50% on approximately US dollar (USD) 283 billion worth of imports. Trade partners retaliated by imposing tariffs averaging 16% on around US 121 billon of US exports. According to Amiti et al (2019), the costs associated with these US tariffs were borne almost entirely by US firms and consumers, including USD 3 billion per month in added tax costs plus an additional USD 1.4 billion per month in deadweight efficiency losses. The average cost of manufacturing also rose 1%, according to the same study.<sup>2</sup>

Another study by Fajgelbaum et al (2019) estimated losses to US firms and households (consumers of imports) at around USD 51 billion or 0.27% of GDP.<sup>3</sup> Another unintended consequence of the tariffs was their failure, on aggregate, to create new US jobs. According to Autor et al (2024), the trade war neither increased nor decreased US employment in newly protected sectors. They also found that retaliatory tariffs clearly had a negative impact on employment in agriculture, which were only partially mitigated by agricultural subsidies.4

One area in which tariffs did, as intended, cause foreign exporters to lower pre-tariff export prices in the US was in the steel industry. These costs were shouldered by US trade partners such as the EU, South Korea and Japan (Amiti et al, 2020). Yet overseas competitors maintained an edge in global steel production. As such, the tariffs failed to offer much support to the industry, which only grew 2% when overall real US growth was 3%. Therefore the tariffs were largely unsuccessful in creating additional jobs for US steel workers.5

The same study by Amiti et al also cautions against relying on contemporaneous growth or income indicators to measure the trade barriers' full impact. It found that consumers only felt the inflationary impact of the 2018 "America First" trade tariffs after a delay of over one year. The lag in the relationship between world trade uncertainty and global inflation is illustrated below in Chart 1. Indeed, it appears as though the "last mile" of global inflation has been tough to overcome, with many countries stuck in the 2-4% inflation range, even after bringing down price rises from levels of 6-8% or above (see Chart 2). These studies give us valuable insight into the historical impact and effectiveness of US trade barriers, which appear to have hurt US consumers and firms more than originally intended.



Source: Nikko AM, Economic Policy Uncertainty, IMF

<sup>&</sup>lt;sup>2</sup> Mary Amiti, Stephen J. Redding, and David Weinstein, 2019 "The Impact of the 2018 Trade War on U.S. Prices and Welfare", NBER Working Paper 25672

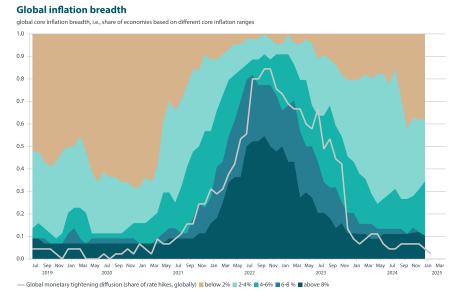
<sup>&</sup>lt;sup>3</sup> Pablo D. Fajgelbaum, Pinelopi K. Goldberg, Patrick J. Kennedy, and Amit K. Khandelwal, 2019 "The Return to Protectionism" (NBER Working Paper 25638)

<sup>4</sup> David Autor, Anne Beck, David Dorn & Gordon H. Hanson, 2024 "Help for the Heartland? The Employment and Electoral Effects of the Trump Tariffs in the United States" (NBER Working Paper 32082)

<sup>&</sup>lt;sup>5</sup> Mary Amiti & Stephen J. Redding & David E. Weinstein, 2020 "Who's Paying for the US Tariffs? A Longer-Term Perspective," AEA Papers and Proceedings, vol 110, pages 541-546.



Chart 2: "Last mile" of inflation has been tough for many countries to overcome

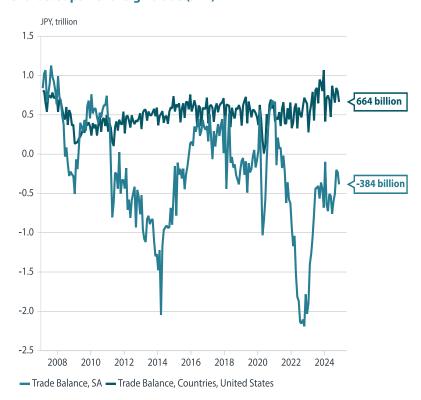


Source: Nikko AM, various central banks

## **Both direct and indirect impact on Japan**

Should the US enact across-the-board tariffs targeting a broad swath of trade partners, Japan would undoubtedly feel the impact. Japanese trade has tended to fluctuate between surplus and deficit ever since the 2011 Tohoku earthquake and tsunami, whereupon Japan's nuclear reactors were shut down and the country became increasingly reliant on increased imports of overseas fuel. However, Japan's net monthly bilateral trade surplus with the US often exceeds any net monthly aggregate trade deficit with other trading partners. This implies that any significant disruption to Japan's bilateral surplus with the US could push the balance more frequently into deficits.

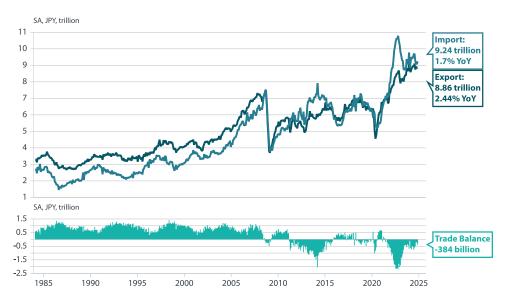
**Chart 3: Japan's foreign trade (JPY)** 



Source: Nikko AM, Ministry of Finance (MOF)



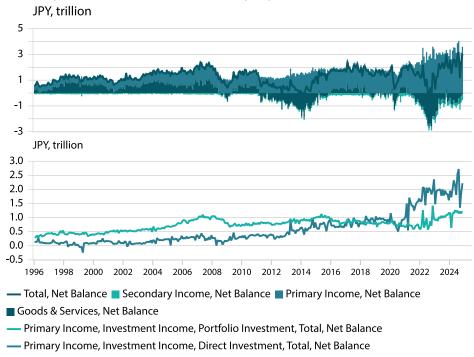
Chart 4: Import value surge contributed to trade deficits



Source: MOF, Macrobond

While trade is significant for Japan's balance of payments, investment plays an even more crucial role. As we see in Chart 5, Japan's net trade balance has been dwarfed in recent years by investment income. This includes both direct investment income (e.g. returns on investments in overseas facilities by domestic corporates) and portfolio investment income (e.g. returns on overseas securities investments). Importantly for not only Japan but also the US, the anticipated return on these investments determines the reinvestment or repatriation of this investment income.

Chart 5: Japan's current account (seasonally adjusted, JPY)



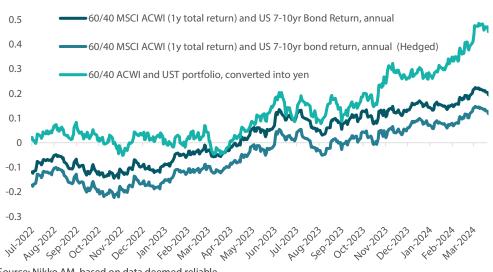
Source: Nikko AM, BOJ

Even as yen weakness has contributed to higher import costs to Japanese consumers and importing firms, it has led to substantial returns for portfolio investors, particularly over the past two years. As shown in Chart 6, a 60/40 portfolio (60% in MSCI ACWI and 40% in 7-10 year US Treasuries) would have offered handsome returns in dollar terms, or even when hedged back into yen with the one-year swap. However, the returns would have been especially rewarding if the dollars were unhedged and simply reflected at spot prices, resulting in on-year gains of almost 50% as at the end of the fiscal year to March 2024. If the US intends to regain export competitiveness,



potentially by encouraging a weaker dollar, this should be an incentive for Japanese investors to secure at least some of these windfall gains.

Chart 6: "60/40" portfolio of 60% in MSCI ACWI and 40% in 7 to 10-year US Treasuries



Source: Nikko AM, based on data deemed reliable

## How can policy insulate Japan against the impact of US tariff barriers?

Japan does not appear to be the main target of US tariffs. However, Japan's domestic economy is in a crucial transition period, and it continues gradually to recover non-deflationary norms after 30 years of stagnancy. During the transition, any substantial damage to US real growth could prove potentially disruptive, either directly via the trade account or indirectly through the income account. That said, Japan has options to protect itself against both direct and indirect impacts, consisting mostly of policy options. We outline six such options below:

## Nuclear restarts may prove key to bolstering net exports by reducing reliance on fuel imports

As we mentioned earlier, the 2011 Fukushima disaster and the subsequent idling of nuclear reactors had a significant impact on Japan's external trade balance. One way to protect Japan against diminishing surpluses is therefore to restart nuclear reactors. In fact, reduction of reliance on fuel imports could make a bigger difference on net trade than the direct risk posed by US tariffs. In 2024, the Institute of Energy Economics, Japan (IEEJ) estimated that bringing one additional nuclear plant online could reduce fuel import spending by 0.1% and raise energy selfsufficiency by 0.8%. Bringing additional reactors online may help offset the impact of trade barriers and insulate against unexpected dollar strength.

## 2. Gradual withdrawal of monetary accommodation

The Bank of Japan (BOJ) has pledged to remain "behind the curve" in terms of withdrawing stimulus and normalising monetary policy to keep inflation around its 2% target. For this reason, the BOJ's gradual but persistent approach to policy normalisation appears rational. To stay on its gradual rate hike path, the BOJ requires continued real wage gains and ongoing increases in financial participation. These factors can help build a domestic demand buffer.

## 3. Savings-to-investment to build a buffer

The stock market volatility that re-emerged in mid-2024, coupled with doubts over the ongoing US economic expansion, is unlikely to be a temporary phenomenon. Intensifying swings in Japanese indices were not only due to the prevalence of technology-related firms in the Nikkei Stock Average but are also influenced by foreign investor dominance of trading volumes. Foreign investors have leveraged the "carry trade", benefiting simultaneously from stock rallies and ever-cheaper yen funding.

Slowly but surely though, foreign investor predominance of shareholdings is slowly waning as Japanese investors take advantage of tax incentives to move cash savings into financial markets (via the new version of the NISA taxfree investment scheme). The gradual increase of buy-and-hold investments does not prevent valuation declines in volatile conditions, which are dominated by traders rather than investors. That said, domestic investors certainly can benefit from buying on dips amid volatile trading. Chart 7 shows the shift in household savings to investments that has already taken place between 2023 and 2024, after the new NISA took effect. If policy initiatives and



improving fundamentals continue to encourage long-term investments in domestic assets (using foreign investment as a portfolio diversifier rather than core investment), Japan may achieve a wider buffer against swings in not only US demand but second-round effects such as foreign investor sentiment on demand for Japanese exports.

Japan (August 2024) Currency and deposits, 50.99 2.199 Debt securities, 1.3% Equity, 11.0% Others, 2.9% Debt securities, 1.3% Currency and deposits, 54.2% Japan (March 2023) Debt securities, 4.6 Others, 2.7% Investment trusts, 12,8% USD, trr 122.50 Others, 2.0% Debt securities, 3.1% Investment trusts 10.6% EUR. trn 30.50 ■ Debt securities ■ Currency and deposits Equity

Chart 7: A shift in Japanese household savings has been taking place

Source: BOJ

Insurance, pension and standardised guarantees

## 4. Japanese investors can lock in some of their cheap yen windfall

■ Others

Japanese investors, including pension funds, insurance firms and regional banks, have benefitted to varying degrees from the weak yen. Those who have benefited the most have an important choice to make, which is whether to lock in at least part of their investment income windfall. As we have pointed out above, now may be the time to reallocate or repatriate a proportion of the weak-yen windfall from overseas assets, especially those vulnerable to inflation (such as bonds) to domestic assets (in particular, equities). Such moves would both contribute to and benefit from structural reflation.

#### 5. Governance gains: keep the good news coming

Japanese equity valuations have benefited not only from a return to positive nominal GDP growth, but also from improved disclosures to investors and better returns on risk. We highlighted in <u>Japan's pivotal improvement in risk premium</u> that healthy corporate earnings, improving shareholder payouts and reasonable valuations all played a role in making Japan's equity risk premium competitive again with its US counterpart. It is important both for government and exchange officials to maintain a focus on corporate governance. At the same time, firms need to continue disclosing, raising shareholder payouts, unwinding cross-shareholdings and maintaining other policies that are likely to enhance the returns and therefore attractiveness of domestic equities. This can continue to attract inflows from domestic investors.

#### 6. Making consumption great(er) again

The BOJ can declare victory on achieving its "virtuous circle" of growth once domestic consumption responds to higher real wages backed by expectations that such real income gains can become permanent. This would mean that consumption is playing a more significant role in surpassing potential growth, which the BOJ estimates to be around 0.6%. Getting consumers to incorporate expectations of steady real income growth not only involves higher wages but also controlling inflation, to which yen weakness has contributed. Modest fiscal adjustments by the government —such as raising the primary taxable income bracket—may be helpful without undermining Japan's longer-term commitment to achieving primary balance. For an independent BOJ, this will require walking the fine line between maintaining accommodative conditions and keeping inflation expectations contained.

**Important information:** This document is prepared by Nikko Asset Management Co., Ltd. and/or its affiliates (Nikko AM) and is for distribution only under such circumstances as may be permitted by applicable laws. This document does not constitute personal investment advice or a personal recommendation and it does not consider in any way the objectives, financial situation or needs of any recipients. All recipients are recommended to consult with their independent tax, financial and legal advisers prior to any investment.



This document is for information purposes only and is not intended to be an offer, or a solicitation of an offer, to buy or sell any investments or participate in any trading strategy. Moreover, the information in this document will not affect Nikko AM's investment strategy in any way. The information and opinions in this document have been derived from or reached from sources believed in good faith to be reliable but have not been independently verified. Nikko AM makes no guarantee, representation or warranty, express or implied, and accepts no responsibility or liability for the accuracy or completeness of this document. No reliance should be placed on any assumptions, forecasts, projections, estimates or prospects contained within this document. This document should not be regarded by recipients as a substitute for the exercise of their own judgment. Opinions stated in this document may change without notice.

In any investment, past performance is neither an indication nor guarantee of future performance and a loss of capital may occur. Estimates of future performance are based on assumptions that may not be realised. Investors should be able to withstand the loss of any principal investment. The mention of individual securities, sectors, regions or countries within this document does not imply a recommendation to buy or sell.

Nikko AM accepts no liability whatsoever for any loss or damage of any kind arising out of the use of all or any part of this document, provided that nothing herein excludes or restricts any liability of Nikko AM under applicable regulatory rules or requirements.

All information contained in this document is solely for the attention and use of the intended recipients. Any use beyond that intended by Nikko AM is strictly prohibited.

**Japan:** The information contained in this document pertaining specifically to the investment products is not directed at persons in Japan nor is it intended for distribution to persons in Japan. Registration Number: Director of the Kanto Local Finance Bureau (Financial Instruments firms) No. 368 Member Associations: The Investment Trusts Association, Japan/Japan Investment Advisers Association.

**United Kingdom**: This document is communicated by Nikko Asset Management Europe Ltd, which is authorised and regulated in the United Kingdom by the Financial Conduct Authority (the FCA) (FRN 122084). This document constitutes a financial promotion for the purposes of the Financial Services and Markets Act 2000 (as amended) (FSMA) and the rules of the FCA in the United Kingdom, and is directed at professional clients as defined in the FCA Handbook of Rules and Guidance.

**Luxembourg and Germany:** This document is communicated by Nikko Asset Management Luxembourg S.A., which is authorised and regulated in the Grand Duchy of Luxembourg by the Commission de Surveillance du Secteur Financier (the CSSF) as a management company authorised under Chapter 15 of the Law of 17 December 2010 (No S00000717) and as an alternative investment fund manager according to the Law of 12 July 2013 (No. A00002630).

**United States:** This document may not be duplicated, quoted, discussed or otherwise shared without prior consent. An offering of any investments, securities or investment advisory services with respect to securities may only be made by receipt of relevant and complete offering documentation and agreements, as applicable. Any offering or distribution of a Fund in the United States may only be conducted via a licensed and registered broker-dealer or a duly qualified entity. Nikko Asset Management Americas, Inc. is a United States Registered Investment Adviser.

**Singapore:** This document is for information to institutional investors as defined in the Securities and Futures Act (Chapter 289), and intermediaries only. Nikko Asset Management Asia Limited (Co. Reg. No. 198202562H) is regulated by the Monetary Authority of Singapore.

**Hong Kong:** This document is for information to professional investors as defined in the Securities and Futures Ordinance, and intermediaries only. The contents of this document have not been reviewed by the Securities and Futures Commission or any regulatory authority in Hong Kong. Nikko Asset Management Hong Kong Limited is a licensed corporation in Hong Kong.

**New Zealand:** This document is issued in New Zealand by Nikko Asset Management New Zealand Limited (Company No. 606057, FSP22562). It is for the use of wholesale clients, researchers, licensed financial advisers and their authorised representatives only.

**Kingdom of Bahrain:** The document has not been approved by the Central Bank of Bahrain which takes no responsibility for its contents. No offer to the public to purchase the Strategy will be made in the Kingdom of Bahrain and this document is intended to be read by the addressee only and must not be passed to, issued to, or shown to the public generally.

**Kuwait:** This document is not for general circulation to the public in Kuwait. The Strategy has not been licensed for offering in Kuwait by the Kuwaiti Capital Markets Authority or any other relevant Kuwaiti government agency. The offering of the Strategy in Kuwait on the basis a private placement or public offering is, therefore, restricted in accordance with Decree Law No. 7 of 2010 and the bylaws thereto (as amended). No private or public offering of the Strategy is being made in Kuwait, and no agreement relating to the sale of the Strategy will be concluded in Kuwait. No marketing or solicitation or inducement activities are being used to offer or market the Strategy in Kuwait.

**Kingdom of Saudi Arabia:** This document is communicated by Nikko Asset Management Europe Ltd (Nikko AME), which is authorised and regulated by the Financial Services and Markets Act 2000 (as amended) (FSMA) and the rules of the Financial Conduct Authority (the FCA) in the United Kingdom (the FCA Rules). This document should not be reproduced, redistributed, or sent directly or indirectly to any other party or published in full or in part for any purpose whatsoever without a prior written permission from Nikko AME.

This document does not constitute investment advice or a personal recommendation and does not consider in any way the suitability or appropriateness of the subject matter for the individual circumstances of any recipient. In providing a person with this document, Nikko AME is not treating that person as a client for the purposes of the FCA Rules other than those relating to financial promotion and that person will not therefore benefit from any protections that would be available to such clients.

Nikko AME and its associates and/or its or their officers, directors or employees may have or have had positions or material interests, may at any time make purchases and/or sales as principal or agent, may provide or have provided corporate finance services to issuers or may provide or have provided significant advice or investment services in any investments referred to in this document or in related investments. Relevant confidential information, if any, known within any company in the Nikko AM group or Sumitomo Mitsui Trust Holdings group and not available to Nikko AME because of regulations or internal procedure is not reflected in this document. The investments mentioned in this document may not be eligible for sale in some states or countries, and they may not be suitable for all types of investors.

**Oman:** The information contained in this document nether constitutes a public offer of securities in the Sultanate of Oman as contemplated by the Commercial companies law of Oman (Royal decree 4/74) or the Capital Markets Law of Oman (Royal Decree80/98, nor does it constitute an offer to sell, or the solicitation of any offer to buy non-Omani securities in the Sultanate of Oman as contemplated by Article 139 of the Executive Regulations to the

#### HOW JAPAN CAN SAFEGUARD AGAINST US TARIFFS



Capital Market law (issued by Decision No. 1/2009). This document is not intended to lead to the conclusion of any contract of whatsoever nature within the territory of the Sultanate of Oman.

**Qatar (excluding QFC):** The Strategies are only being offered to a limited number of investors who are willing and able to conduct an independent investigation of the risks involved in an investment in such Strategies. The document does not constitute an offer to the public and should not be reproduced, redistributed, or sent directly or indirectly to any other party or published in full or in part for any purpose whatsoever without a prior written permission from Nikko Asset Management Europe Ltd (Nikko AME). No transaction will be concluded in your jurisdiction and any inquiries regarding the Strategies should be made to Nikko AME.

**United Arab Emirates (excluding DIFC):** This document and the information contained herein, do not constitute, and is not intended to constitute, a public offer of securities in the United Arab Emirates and accordingly should not be construed as such. The Strategy is only being offered to a limited number of investors in the UAE who are (a) willing and able to conduct an independent investigation of the risks involved in an investment in such Strategy, and (b) upon their specific request.

The Strategy has not been approved by or licensed or registered with the UAE Central Bank, the Securities and Commodities Authority or any other relevant licensing authorities or governmental agencies in the UAE. This document is for the use of the named addressee only and should not be given or shown to any other person (other than employees, agents or consultants in connection with the addressee's consideration thereof).

No transaction will be concluded in the UAE and any inquiries regarding the Strategy should be made to Nikko Asset Management Europe Ltd.

**Republic of Korea:** This document is being provided for general information purposes only, and shall not, and under no circumstances is, to be construed as, an offering of financial investment products or services. Nikko AM is not making any representation with respect to the eligibility of any person to acquire any financial investment product or service. The offering and sale of any financial investment product is subject to the applicable regulations of the Republic of Korea. Any interests in a fund or collective investment scheme shall be sold after such fund is registered under the private placement registration regime in accordance with the applicable regulations of the Republic of Korea, and the offering of such registered fund shall be conducted only through a locally licensed distributor.

**Canada:** The information provide herein does not constitute any form of financial opinion or investment advice on the part of Nikko AM and it should not be relied on as such. It does not constitute a prospectus, offering memorandum or private placement memorandum in Canada, and may not be used in making any investment decision. It should not be considered a solicitation to buy or an offer to sell a security in Canada. This information is provided for informational and educational use only.