



Nikkei reaches all-time high: five reasons the rally will endure

Japan equity was the best-performing asset class in 2023, but despite the Nikkei reaching all-time highs in 2024, after a 34-year wait to beat the previous high-water mark, Japan also recently experienced economic contraction. Against that backdrop, Japan Equity Investment Director Junichi Takayama offers five reasons why Japan's economic resurgence still has ample runway.

By Junichi Takayama, Japan Equity Investment Director 14 March 2024

One: Domestic spending to be unleashed by pent-up demand and highest wage hike in decades

It was somewhat surprising in February that Japan was initially reported as having dipped into a technical recession in late 2023, following two consecutive quarters of negative gross domestic product (GDP) growth (according to data released on 11 March, Japan's annualised Q4 2023 GDP was revised to show a growth of 0.4%; the preliminary figure showed a contraction of 0.4%). It is worth remembering, however, that those GDP figures are in the rear-view mirror, whereas stock market investors look further out and expect to see an economic recovery in 2024.

One such example can be seen in the expected recovery in Japanese consumption. The combination of extended pent-up demand and the highest wage hikes in decades, following the 2023 "Shunto" spring wage negotiations, is likely to lead to higher consumer spending in Japan in 2024 and beyond. Those Shunto negotiations in 2023 marked a crucial milestone for the Japanese economy as confidence returns. These annual wage negotiations between labour unions and employers resulted in the highest wage increases in decades, a response not only to the rising cost of living but also as a strategic measure to boost economic growth through enhanced consumer spending, and wage growth appears to be gaining momentum in 2024.

The "forced savings" of Japanese consumers, estimated at Japanese yen (JPY) 50 trillion, could serve as a catalyst for sustained economic growth as these savings are deployed across a number of different sectors. And never before has Japan looked so exciting for cash-rich domestic consumers.



1120 1100 1080 Excess savings 1060 JPY trillion) 1040 1020 1000 980 960 940 2021/09 2022/03 2022/06 2020172 2021/03 2021/06 2021/12 2019/12 2020103 2020106 2020109 2022109 2010/06 2019/09

Chart 1: Household cash and deposit

Source: Bank of Japan as at end-September 2023

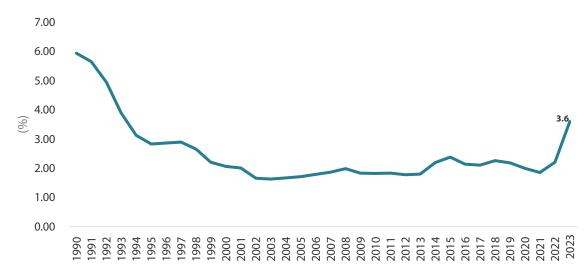


Chart 2: Percentage wage increases in spring wage offensives

Source: Minister of Health, Labour and Welfare of Japan as at August 2023

Two: Recovery in inbound tourism set to gain further momentum

Domestic consumption is not the only important factor for Japan's economic strength. The tourism sector is also on the brink of a significant resurgence. Pre-pandemic, Japan's tourism sector was a significant economic contributor, with spending by inbound tourists reaching JPY 4.8 trillion in 2019, accounting for approximately 0.9% of Japan's GDP. However, pandemic-related travel restrictions led to a sharp decline in inbound tourism, damaging related industries and the broader Japanese economy.

But the turning point for Japan's tourism sector came in April 2023 when the government lifted all COVID-19-related border control measures. The easing of restrictions has led to a rapid increase in inbound tourists, revitalising Japan's tourism industry and associated businesses, including hospitality, retail and transportation.

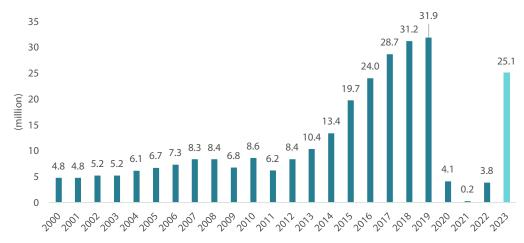
Nowhere is the recovery of Japan's tourism industry more relevant than for China. Chinese tourists' affinity for Japanese goods—from electronics and cosmetics to fashion and culinary delights—has helped make tourism such a significant component of Japan's GDP. Back in 2019, China stood as the largest contributor to inbound tourism spending in Japan, accounting for a staggering 37% of all such expenditures.



Up until now, however, China's economic recovery has been more muted than expected. But as China rebounds in 2024, its burgeoning middle class, armed with savings and a pent-up desire for travel and consumption, will likely look towards Japan as its primary destination. This revival is not merely about restoring pre-pandemic levels of tourism but expanding them, driven by both the volume of tourists and the intensity of their spending in the years to come.

The weakness of the Japanese yen is another key factor in driving the recovery of inbound tourism. A weaker yen makes Japan a more attractive destination for international tourists, reducing the cost of travel, accommodation, and shopping in Japan. This advantage is likely to increase not only the number of tourists visiting Japan but also the amount they spend per visit.

Chart 3: Number of inbound tourists



Source: Japan National Tourism Organization (JNTO) as at December-end 2023

Chart 4: Monthly inbound tourism spending



Source: Bank of Japan as at December-end 2023

Three: TSE shows its teeth in improving corporate governance

The Tokyo Stock Exchange (TSE) has initiated a series of initiatives aimed at fostering transparency, accountability and shareholder value. The most significant of these was its 2023 Guidance aimed at driving companies to adopt improved corporate governance practices. The goal is to ensure Japanese companies listed on the premier stock markets comply with a governance framework that promotes sustainable growth and protects investor interests.

Moreover, since January 2024, the TSE has adopted a "naming and shaming" strategy of publicly disclosing lists of companies that are either in compliance with or in defiance of these governance initiatives. Those failing to comply



with the guidelines are left off the compliance list, creating a highly conspicuous and direct incentive for companies to elevate their governance practices or face reputational risks.

The TSE's more proactive stance on corporate governance could have far-reaching advantages for the Japanese equity market, providing a clearer framework for assessing company performance beyond traditional financial metrics. These initiatives, which should see compliant companies attracting greater foreign investment, present Japan as a maturing investment market that is increasingly attractive from a governance perspective.

Four: Japanese companies are finally ready for shareholder engagement

Shaking off its characterisation as inherently conservative in its approach to corporate governance, Japan is now actively embracing shareholder activism, a shift confirmed by a significant increase in activist campaigns and shareholder proposals demanding transparency, accountability and enhanced corporate performance. Since 2019, the number of activists and shareholder proposals in Japan has more than doubled and quadrupled, respectively, with shareholders becoming more vocal and assertive in their demands. This increase in activism is not just about challenging management but about fostering a culture of constructive engagement, aiming to unlock value and drive long-term growth.

Another key indicator of Japan's readiness for shareholder engagement is the more strategic approach to dividends. Current dividend yields of Japanese companies are significantly higher than long-term interest rates, signalling confidence in earnings and an improvement in governance practices. High dividend stocks not only offer attractive income but also low interest rate sensitivity and downside protection, appealing to a wide range of investors seeking both growth and stability in the form of capital and income gains.

The rise in shareholder proposals, the changing dynamics at AGMs, the acceptance of once-taboo hostile takeovers, the increase in management buyouts, and the strategic use of dividends all point to a significant shift in Japan's corporate governance culture.

Chart 5: MSCI Japan vs MSCI Japan High Dividend Index



Source: Bloomberg as at 26 February 2024

Five: Japanese value stocks still trade at a significant discount to book value

Japanese value stocks have historically offered investors an opportunity to buy into companies at prices less than their intrinsic value. Despite the overall strong performance for Japanese equities in 2023, value stocks—particularly small and mid-cap companies—did not fully participate in the rally. This underperformance has been attributed to several factors including investor preference for large caps and growth stocks amid the technology stocks rally, heightened macroeconomic uncertainties, and a domestic market still overlooked by international investors.

As a result, many of Japan's small and mid-cap value stocks are still trading significantly below book value, and therefore still have room to move much higher. As the market begins to shift its focus down the market cap spectrum, due to changing economic conditions or a re-evaluation of risk, these stocks stand to benefit significantly.

These five trends should present investors with plenty of good reasons to consider increasing their Japanese equity allocations. For international investors, Japan's corporate reform progress and expected economic recovery offers a clear and immediate opportunity to tap into a market showing clear signs of a strong rebound. Increasing allocation to Japanese equities now could provide not just diversification benefits but also the potential for meaningful returns



as Japan's economic recovery continues to unfold. And when considering investing in Japan, it is worth noting that investors are more likely to benefit from an active approach than in other regions.

Active management does better in Japan

More so than in any other region, active management in Japan consistently outperforms benchmarks over longer time periods. This is particularly true in the small and mid-cap segments of the Japanese market, where inefficiencies such as less analyst coverage and a general lack of investor attention are more pronounced. Many small and mid-cap companies in Japan are niche market leaders with solid business models and robust growth potential. Active managers are adept at identifying these companies, assessing their true value, and understanding their growth drivers.

For investors considering an allocation to Japanese equities, an active management approach presents a compelling proposition, ensuring investors benefit from a deeper and richer understanding of the dynamism and potential of Japan's equity markets.

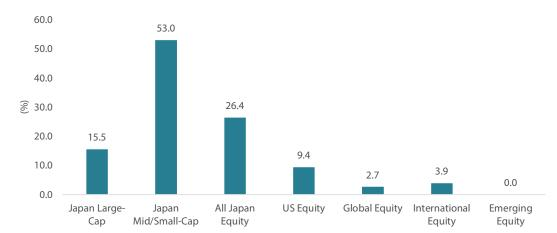


Chart 6: Percentage of Japan funds outperforming their benchmarks (10 years)

Source: Nikko AM based on S&P Dow Jones SPIVA Japan Scorecard Mid-Year 2023

Important information: This document is prepared by Nikko Asset Management Co., Ltd. and/or its affiliates (Nikko AM) and is for distribution only under such circumstances as may be permitted by applicable laws. This document does not constitute personal investment advice or a personal recommendation and it does not consider in any way the objectives, financial situation or needs of any recipients. All recipients are recommended to consult with their independent tax, financial and legal advisers prior to any investment.

This document is for information purposes only and is not intended to be an offer, or a solicitation of an offer, to buy or sell any investments or participate in any trading strategy. Moreover, the information in this document will not affect Nikko AM's investment strategy in any way. The information and opinions in this document have been derived from or reached from sources believed in good faith to be reliable but have not been independently verified. Nikko AM makes no guarantee, representation or warranty, express or implied, and accepts no responsibility or liability for the accuracy or completeness of this document. No reliance should be placed on any assumptions, forecasts, projections, estimates or prospects contained within this document. This document should not be regarded by recipients as a substitute for the exercise of their own judgment. Opinions stated in this document may change without notice.

In any investment, past performance is neither an indication nor guarantee of future performance and a loss of capital may occur. Estimates of future performance are based on assumptions that may not be realised. Investors should be able to withstand the loss of any principal investment. The mention of individual securities, sectors, regions or countries within this document does not imply a recommendation to buy or sell.

Nikko AM accepts no liability whatsoever for any loss or damage of any kind arising out of the use of all or any part of this document, provided that nothing herein excludes or restricts any liability of Nikko AM under applicable regulatory rules or requirements.

All information contained in this document is solely for the attention and use of the intended recipients. Any use beyond that intended by Nikko AM is strictly prohibited.

Japan: The information contained in this document pertaining specifically to the investment products is not directed at persons in Japan nor is it intended for distribution to persons in Japan. Registration Number: Director of the Kanto Local Finance Bureau (Financial Instruments firms) No. 368 Member Associations: The Investment Trusts Association, Japan/Japan Investment Advisers Association.

United Kingdom: This document is communicated by Nikko Asset Management Europe Ltd, which is authorised and regulated in the United Kingdom by the Financial Conduct Authority (the FCA) (FRN 122084). This document constitutes a financial promotion for the purposes of the Financial Services and Markets Act 2000 (as amended) (FSMA) and the rules of the FCA in the United Kingdom, and is directed at professional clients as defined in the FCA Handbook of Rules and Guidance.



Luxembourg and Germany: This document is communicated by Nikko Asset Management Luxembourg S.A., which is authorised and regulated in the Grand Duchy of Luxembourg by the Commission de Surveillance du Secteur Financier (the CSSF) as a management company authorised under Chapter 15 of the Law of 17 December 2010 (No S00000717) and as an alternative investment fund manager according to the Law of 12 July 2013 (No. A00002630).

United States: This document may not be duplicated, quoted, discussed or otherwise shared without prior consent. Any offering or distribution of a Fund in the United States may only be conducted via a licensed and registered broker-dealer or a duly qualified entity. Nikko Asset Management Americas, Inc. is a United States Registered Investment Adviser.

Singapore: This document is for information to institutional investors as defined in the Securities and Futures Act (Chapter 289), and intermediaries only. Nikko Asset Management Asia Limited (Co. Reg. No. 198202562H) is regulated by the Monetary Authority of Singapore.

Hong Kong: This document is for information to professional investors as defined in the Securities and Futures Ordinance, and intermediaries only. The contents of this document have not been reviewed by the Securities and Futures Commission or any regulatory authority in Hong Kong. Nikko Asset Management Hong Kong Limited is a licensed corporation in Hong Kong.

New Zealand: This document is issued in New Zealand by Nikko Asset Management New Zealand Limited (Company No. 606057, FSP22562). It is for the use of wholesale clients, researchers, licensed financial advisers and their authorised representatives only.

Kingdom of Bahrain: The document has not been approved by the Central Bank of Bahrain which takes no responsibility for its contents. No offer to the public to purchase the Strategy will be made in the Kingdom of Bahrain and this document is intended to be read by the addressee only and must not be passed to, issued to, or shown to the public generally.

Kuwait: This document is not for general circulation to the public in Kuwait. The Strategy has not been licensed for offering in Kuwait by the Kuwaiti Capital Markets Authority or any other relevant Kuwaiti government agency. The offering of the Strategy in Kuwait on the basis a private placement or public offering is, therefore, restricted in accordance with Decree Law No. 7 of 2010 and the bylaws thereto (as amended). No private or public offering of the Strategy is being made in Kuwait, and no agreement relating to the sale of the Strategy will be concluded in Kuwait. No marketing or solicitation or inducement activities are being used to offer or market the Strategy in Kuwait.

Kingdom of Saudi Arabia: This document is communicated by Nikko Asset Management Europe Ltd (Nikko AME), which is authorised and regulated by the Financial Services and Markets Act 2000 (as amended) (FSMA) and the rules of the Financial Conduct Authority (the FCA) in the United Kingdom (the FCA Rules). This document should not be reproduced, redistributed, or sent directly or indirectly to any other party or published in full or in part for any purpose whatsoever without a prior written permission from Nikko AME.

This document does not constitute investment advice or a personal recommendation and does not consider in any way the suitability or appropriateness of the subject matter for the individual circumstances of any recipient. In providing a person with this document, Nikko AME is not treating that person as a client for the purposes of the FCA Rules other than those relating to financial promotion and that person will not therefore benefit from any protections that would be available to such clients.

Nikko AME and its associates and/or its or their officers, directors or employees may have or have had positions or material interests, may at any time make purchases and/or sales as principal or agent, may provide or have provided corporate finance services to issuers or may provide or have provided significant advice or investment services in any investments referred to in this document or in related investments. Relevant confidential information, if any, known within any company in the Nikko AM group or Sumitomo Mitsui Trust Holdings group and not available to Nikko AME because of regulations or internal procedure is not reflected in this document. The investments mentioned in this document may not be eligible for sale in some states or countries, and they may not be suitable for all types of investors.

Oman: The information contained in this document nether constitutes a public offer of securities in the Sultanate of Oman as contemplated by the Commercial companies law of Oman (Royal decree 4/74) or the Capital Markets Law of Oman (Royal Decree80/98, nor does it constitute an offer to sell, or the solicitation of any offer to buy non-Omani securities in the Sultanate of Oman as contemplated by Article 139 of the Executive Regulations to the Capital Market law (issued by Decision No. 1/2009). This document is not intended to lead to the conclusion of any contract of whatsoever nature within the territory of the Sultanate of Oman.

Qatar (excluding QFC): The Strategies are only being offered to a limited number of investors who are willing and able to conduct an independent investigation of the risks involved in an investment in such Strategies. The document does not constitute an offer to the public and should not be reproduced, redistributed, or sent directly or indirectly to any other party or published in full or in part for any purpose whatsoever without a prior written permission from Nikko Asset Management Europe Ltd (Nikko AME). No transaction will be concluded in your jurisdiction and any inquiries regarding the Strategies should be made to Nikko AME.

United Arab Emirates (excluding DIFC): This document and the information contained herein, do not constitute, and is not intended to constitute, a public offer of securities in the United Arab Emirates and accordingly should not be construed as such. The Strategy is only being offered to a limited number of investors in the UAE who are (a) willing and able to conduct an independent investigation of the risks involved in an investment in such Strategy, and (b) upon their specific request.

The Strategy has not been approved by or licensed or registered with the UAE Central Bank, the Securities and Commodities Authority or any other relevant licensing authorities or governmental agencies in the UAE. This document is for the use of the named addressee only and should not be given or shown to any other person (other than employees, agents or consultants in connection with the addressee's consideration thereof). No transaction will be concluded in the UAE and any inquiries regarding the Strategy should be made to Nikko Asset Management Europe Ltd.

Republic of Korea: This document is being provided for general information purposes only, and shall not, and under no circumstances is, to be construed as, an offering of financial investment products or services. Nikko AM is not making any representation with respect to the eligibility of any person to acquire any financial investment product or service. The offering and sale of any financial investment product is subject to the applicable regulations of the Republic of Korea. Any interests in a fund or collective investment scheme shall be sold after such fund is registered under the private placement registration regime in accordance with the applicable regulations of the Republic of Korea, and the offering of such registered fund shall be conducted only through a locally licensed distributor.