

Harnessing Change Monthly Insights: Asian Equity (February 2024)

A positive month across regional markets, with China leading the pack

By the Asian Equity Team 21 March 2024

Summary



- For the month, the MSCI Asia Ex Japan Index climbed 5.6% in US dollar (USD) terms, propelled by Chinese markets that gained on supportive domestic policy measures. A rally in artificial intelligence (AI) stocks, as well as optimism about economic growth at a time of easing monetary policy helped to power global markets higher.
- China (+2.4%) and South Korea (+1.0%) led the region in February, while gains in Thailand (+0.7%) and Singapore (+0.9%) were more modest over the month.
- In the US, with excess savings nearly spent and fiscal thrust turning to drag, the current tight monetary environment could result in further disinflationary pressure. The resultant weaker US dollar and looser liquidity environment would be a boon for Asia, which still has plenty of room for rate cuts.



Market review

Asian markets climb higher in February

Apr-2023

Jun-2023

Asian markets climbed 5.6% in USD terms in February, according to the MSCI Asia Ex Japan Index, lifted as the Chinese markets gained on supportive domestic policy measures. A rally in AI stocks, including those of chipmaker Nvidia—whose shares erupted after earnings exceeded forecasts—as well as optimism about economic growth at a time of easing monetary policy helped to power global markets higher.

Aug-2023

Chart 1: 1-yr market performance of MSCI AC Asia ex Japan vs. Emerging Markets vs. All Country World Index

Source: Bloomberg, 29 February 2024. Returns are in USD. Past performance is not necessarily indicative of future performance.

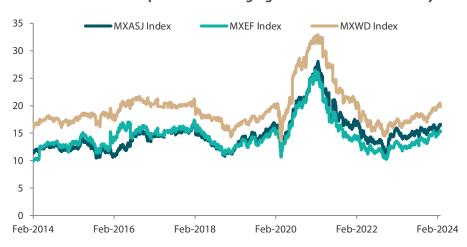


Chart 2: MSCI AC Asia ex Japan versus Emerging Markets versus All Country World Index price-to-earnings

Oct-2023

Dec-2023

Feb-2024

 $Source: Bloomberg, 29\ February\ 2024.\ Returns\ are\ in\ USD.\ Past\ performance\ is\ not\ necessarily\ indicative\ of\ future\ performance.$

North Asian markets outperform, led by a rebounding China

North Asian equity markets outperformed, led by China which rose 8.4%. The Chinese markets recovered some ground, responding positively to the new domestic policy efforts aimed at shoring up ailing markets. Chinese lenders slashed their five-year loan prime rate—a benchmark for home loans—by 25 basis points (bps) to support China's troubled property sector. The China Securities Regulatory Commission unveiled new trading curbs on short-selling, including barring brokerages from further expanding lending of stock certificates for that purpose. The Chinese cabinet also initiated a leadership reshuffle by replacing Yi Huiman, the chairman of the securities regulator, with Wu Qing. Central Huijin Investment, a Chinese sovereign fund that owns China's state-run banks, pledged more support including buying more exchange-traded funds. In Hong Kong, Financial Secretary Paul Chan scrapped property cooling measures to bolster the sector during his 2024 budget speech; Hong Kong stocks rose 4.6%.

Reference to individual stocks is for illustration purpose only and does not guarantee their continued inclusion in the strategy's portfolio, nor constitute a recommendation to buy or sell.



The continued surge in AI demand drove the tech-heavy markets of South Korea (+7.4%) and Taiwan (+5.5%) higher over the month. South Korean authorities also unveiled a "Corporate Value-up Program" that seeks to incentivise companies that prioritise shareholder returns, similar to Japan's corporate governance push last year. The Bank of Korea left the key interest rate steady at 3.5% in a sign of continued caution against inflationary pressures. Taiwan sees its economy rebounding this year and revised up its 2024 GDP growth forecast to 3.43% as exports recover.

Share prices in ASEAN rise as well

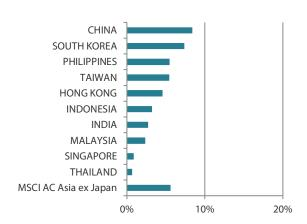
ASEAN markets also gained in February. In Indonesia (+3.2%), traders are betting on policy continuity after Prabowo Subianto declared victory in Indonesia's presidential vote. The Philippines (+5.5%) saw its headline inflation fall sharply to 2.8% year-on-year (YoY) in January, the lowest figure in over three years, mainly due to lower food prices. In Malaysia (+2.4%), the ringgit extended its decline to the weakest level since the height of the Asian financial crisis, but Malaysia's central bank has stepped up its rhetoric that it would "restrict excessive weakness in the ringgit". Singapore (+0.9%) and Thailand (+0.7%) saw more muted gains during the month.

Appetite for Indian equities continues

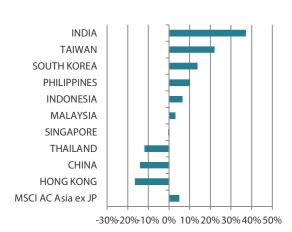
Indian stocks continued to gain steam, rising 2.7% in February. The Reserve Bank of India kept the benchmark repurchase rate at 6.5%, retaining its "withdrawal of accommodation" policy stance. Retail inflation cooled to a three-month low of 5.1% in January primarily due to lower food prices. India then reported that its GDP expanded 8.4% YoY in the final three months of 2023, handily beating forecasts, helped by strong private-sector investment and a pick-up in services spending.

Chart 3: MSCI AC Asia ex Japan Index¹

For the month ending 29 February 2024



For the year ending 29 February 2024



Source: Bloomberg, 29 February 2024.

¹Note: Equity returns refer to MSCI indices quoted in USD. Returns are based on historical prices. Past performance is not necessarily indicative of future performance.

Market view

Focus on attractively-valued names with positive fundamental changes and strong sustainable returns

Despite the recent stronger economic data in the US, we continue to expect the Federal Reserve to begin cutting rates this year. With excess savings nearly spent and fiscal thrust turning to drag, we expect the current tight monetary environment resulting in further disinflationary pressure. The resultant weaker US dollar and looser liquidity environment would be a boon for Asia, which still has plenty of room for rate cuts. The question, however, remains whether China is able to engineer a soft landing for its housing sector and resolve the issue of uncompleted housing units. Whilst India has had decent returns, growth is keeping pace as its structural growth continues unabated. We remain steadfast in our bottom-up led investment philosophy and process, focusing on attractively-valued companies with positive fundamental changes and strong sustainable returns.



Prefer companies in the exporter and healthcare space due to a lack of visibility in the domestic economy

In China, we expect only a modest wave of counter-cyclical measures in the next few months. Despite investors' concerns that the country's deflationary pressure could become more entrenched, policymakers have been reluctant to act with any real urgency because headline growth in China is still within acceptable range. However, the risk is increasing that they could be behind the curve in arresting the decline in broader confidence in the economy. That said, with valuations in extreme oversold territory, there could be some short-term rebound. However, for the rally to be more sustainable, we are monitoring for a few drivers, such as supply-side measures that can resolve China's main housing issues. Significant fiscal stimulus and changes in concerns about deflationary could also help turnaround sentiment. Longer term, there needs to be reforms in the local government and state-owned enterprises space. Due to the lack of visibility in the domestic economy, there is a preference for companies in the exporter and healthcare space, where there is less cyclicality and more idiosyncratic bottom-up alpha drivers.

Continue to favour Indian companies exposed to the improving domestic infrastructure

India is on the opposite end of the spectrum, with sentiment positive all around. Investments in the country's unsatisfactory infrastructure has increased in recent years and is now paving the way for its manufacturing share of GDP to ramp up over the next few years. Concomitantly, its new economy space is also thriving as a result of the rapid penetration of cheap smartphones and internet, giving rise to fast-growing online platforms. To that end, we continue to favour companies exposed to the improving domestic infrastructure as well as online consolidators. ASEAN and Indonesia also enjoy similar dynamics but to a smaller extent. The good news in Indonesia is that following the latest election victory for Prabowo, we can expect the pro-growth reform policies during the Jokowi era to continue under the new regime.

The tech-centric markets of Taiwan and South Korea continue to ride the wave of structural AI demand while the tech cycle broadens out on the back of the nascent android and PC replacement cycles. South Korea, in particular, has an extra growth driver as the government attempts to follow Japan's example of improving corporate governance in order to drive the rerating of cheaply-valued conglomerates.

Chart 4: MSCI AC Asia ex Japan price-to-earnings



Source: Bloomberg, 29 February 2024. Ratios are computed in USD. The horizontal lines represent the average (the middle line) and one standard deviation on either side of this average for the period shown. Past performance is not necessarily indicative of future performance.

Chart 5: MSCI AC Asia ex Japan price-to-book



Source: Bloomberg, 29 February 2024. Ratios are computed in USD. The horizontal lines represent the average (the middle line) and one standard deviation on either side of this average for the period shown. Past performance is not necessarily indicative of future performance.



Important information: This document is prepared by Nikko Asset Management Co., Ltd. and/or its affiliates (Nikko AM) and is for distribution only under such circumstances as may be permitted by applicable laws. This document does not constitute personal investment advice or a personal recommendation and it does not consider in any way the objectives, financial situation or needs of any recipients. All recipients are recommended to consult with their independent tax, financial and legal advisers prior to any investment.

This document is for information purposes only and is not intended to be an offer, or a solicitation of an offer, to buy or sell any investments or participate in any trading strategy. Moreover, the information in this document will not affect Nikko AM's investment strategy in any way. The information and opinions in this document have been derived from or reached from sources believed in good faith to be reliable but have not been independently verified. Nikko AM makes no guarantee, representation or warranty, express or implied, and accepts no responsibility or liability for the accuracy or completeness of this document. No reliance should be placed on any assumptions, forecasts, projections, estimates or prospects contained within this document. This document should not be regarded by recipients as a substitute for the exercise of their own judgment. Opinions stated in this document may change without notice.

In any investment, past performance is neither an indication nor guarantee of future performance and a loss of capital may occur. Estimates of future performance are based on assumptions that may not be realised. Investors should be able to withstand the loss of any principal investment. The mention of individual securities, sectors, regions or countries within this document does not imply a recommendation to buy or sell.

Nikko AM accepts no liability whatsoever for any loss or damage of any kind arising out of the use of all or any part of this document, provided that nothing herein excludes or restricts any liability of Nikko AM under applicable regulatory rules or requirements.

All information contained in this document is solely for the attention and use of the intended recipients. Any use beyond that intended by Nikko AM is strictly prohibited.

Japan: The information contained in this document pertaining specifically to the investment products is not directed at persons in Japan nor is it intended for distribution to persons in Japan. Registration Number: Director of the Kanto Local Finance Bureau (Financial Instruments firms) No. 368 Member Associations: The Investment Trusts Association, Japan/Japan Investment Advisers Association.

United Kingdom: This document is communicated by Nikko Asset Management Europe Ltd, which is authorised and regulated in the United Kingdom by the Financial Conduct Authority (the FCA) (FRN 122084). This document constitutes a financial promotion for the purposes of the Financial Services and Markets Act 2000 (as amended) (FSMA) and the rules of the FCA in the United Kingdom, and is directed at professional clients as defined in the FCA Handbook of Rules and Guidance.

Luxembourg and Germany: This document is communicated by Nikko Asset Management Luxembourg S.A., which is authorised and regulated in the Grand Duchy of Luxembourg by the Commission de Surveillance du Secateur Financier (the CSSF) as a management company authorised under Chapter 15 of the Law of 17 December 2010 (No S00000717) and as an alternative investment fund manager according to the Law of 12 July 2013 (No. A00002630).

United States: This document may not be duplicated, quoted, discussed or otherwise shared without prior consent. Any offering or distribution of a Fund in the United States may only be conducted via a licensed and registered broker-dealer or a duly qualified entity. Nikko Asset Management Americas, Inc. is a United States Registered Investment Adviser.

Singapore: This document is for information to institutional investors as defined in the Securities and Futures Act (Chapter 289), and intermediaries only. Nikko Asset Management Asia Limited (Co. Reg. No. 198202562H) is regulated by the Monetary Authority of Singapore.

Hong Kong: This document is for information to professional investors as defined in the Securities and Futures Ordinance, and intermediaries only. The contents of this document have not been reviewed by the Securities and Futures Commission or any regulatory authority in Hong Kong. Nikko Asset Management Hong Kong Limited is a licensed corporation in Hong Kong.

New Zealand: This document is issued in New Zealand by Nikko Asset Management New Zealand Limited (Company No. 606057, FSP22562). It is for the use of wholesale clients, researchers, licensed financial advisers and their authorised representatives only.

Kingdom of Bahrain: The document has not been approved by the Central Bank of Bahrain which takes no responsibility for its contents. No offer to the public to purchase the Strategy will be made in the Kingdom of Bahrain and this document is intended to be read by the addressee only and must not be passed to, issued to, or shown to the public generally.

Kuwait: This document is not for general circulation to the public in Kuwait. The Strategy has not been licensed for offering in Kuwait by the Kuwaiti Capital Markets Authority or any other relevant Kuwaiti government agency. The offering of the Strategy in Kuwait on the basis a private placement or public offering is, therefore, restricted in accordance with Decree Law No. 7 of 2010 and the bylaws thereto (as amended). No private or public offering of the Strategy is being made in Kuwait, and no agreement relating to the sale of the Strategy will be concluded in Kuwait. No marketing or solicitation or inducement activities are being used to offer or market the Strategy in Kuwait.

Kingdom of Saudi Arabia: This document is communicated by Nikko Asset Management Europe Ltd (Nikko AME), which is authorised and regulated by the Financial Services and Markets Act 2000 (as amended) (FSMA) and the rules of the Financial Conduct Authority (the FCA) in the United Kingdom (the FCA Rules). This document should not be reproduced, redistributed, or sent directly or indirectly to any other party or published in full or in part for any purpose whatsoever without a prior written permission from Nikko AME.

This document does not constitute investment advice or a personal recommendation and does not consider in any way the suitability or appropriateness of the subject matter for the individual circumstances of any recipient. In providing a person with this document, Nikko AME is not treating that person as a client for the purposes of the FCA Rules other than those relating to financial promotion and that person will not therefore benefit from any protections that would be available to such clients.

Nikko AME and its associates and/or its or their officers, directors or employees may have or have had positions or material interests, may at any time make purchases and/or sales as principal or agent, may provide or have provided corporate finance services to issuers or may provide or



have provided significant advice or investment services in any investments referred to in this document or in related investments. Relevant confidential information, if any, known within any company in the Nikko AM group or Sumitomo Mitsui Trust Holdings group and not available to Nikko AME because of regulations or internal procedure is not reflected in this document. The investments mentioned in this document may not be eligible for sale in some states or countries, and they may not be suitable for all types of investors.

Oman: The information contained in this document nether constitutes a public offer of securities in the Sultanate of Oman as contemplated by the Commercial companies law of Oman (Royal decree 4/74) or the Capital Markets Law of Oman (Royal Decree80/98, nor does it constitute an offer to sell, or the solicitation of any offer to buy non-Omani securities in the Sultanate of Oman as contemplated by Article 139 of the Executive Regulations to the Capital Market law (issued by Decision No. 1/2009). This document is not intended to lead to the conclusion of any contract of whatsoever nature within the territory of the Sultanate of Oman.

Qatar (excluding QFC): The Strategies are only being offered to a limited number of investors who are willing and able to conduct an independent investigation of the risks involved in an investment in such Strategies. The document does not constitute an offer to the public and should not be reproduced, redistributed, or sent directly or indirectly to any other party or published in full or in part for any purpose whatsoever without a prior written permission from Nikko Asset Management Europe Ltd (Nikko AME). No transaction will be concluded in your jurisdiction and any inquiries regarding the Strategies should be made to Nikko AME.

United Arab Emirates (excluding DIFC): This document and the information contained herein, do not constitute, and is not intended to constitute, a public offer of securities in the United Arab Emirates and accordingly should not be construed as such. The Strategy is only being offered to a limited number of investors in the UAE who are (a) willing and able to conduct an independent investigation of the risks involved in an investment in such Strategy, and (b) upon their specific request. The Strategy has not been approved by or licensed or registered with the UAE Central Bank, the Securities and Commodities Authority or any other relevant licensing authorities or governmental agencies in the UAE. This document is for the use of the named addressee only and should not be given or shown to any other person (other than employees, agents or consultants in connection with the addressee's consideration thereof). No transaction will be concluded in the UAE and any inquiries regarding the Strategy should be made to Nikko Asset Management Europe Ltd.

Republic of Korea: This document is being provided for general information purposes only, and shall not, and under no circumstances is, to be construed as, an offering of financial investment products or services. Nikko AM is not making any representation with respect to the eligibility of any person to acquire any financial investment product or service. The offering and sale of any financial investment product is subject to the applicable regulations of the Republic of Korea. Any interests in a fund or collective investment scheme shall be sold after such fund is registered under the private placement registration regime in accordance with the applicable regulations of the Republic of Korea, and the offering of such registered fund shall be conducted only through a locally licensed distributor.