By the Asian Equity Team

13 October 2021

Summary



- Asian stocks fell in September, with concerns about China's growth outlook and the US Federal Reserve (Fed)'s taper plan being the key drivers of sentiment. For the month, the MSCI AC Asia ex Japan Index declined by 4.2% in US dollar (USD) terms.
- North Asia broadly underperformed as the China Evergrande debt crisis
 roiled markets. Appearing to follow in China's footsteps, South Korean
 lawmakers made moves to tighten regulations on internet firms. Market
 sentiment in Taiwan was affected by the power rationing in some Chinese
 provinces where Taiwanese electronics and semiconductor companies
 have factories.
- India edged higher by 0.6% in USD terms, as the nation appeared to be emerging from its severe second wave of COVID-19. Indonesia, which rose by 3.4% and was the only other market to post a positive return, was buoyed by parliamentary approval of a USD 190 billion state budget and its exports reaching a record high in August.
- We continue to lean on our disciplined bottom-up stock picking approach
 to navigate these uncertain conditions, with a strong preference for
 companies undergoing structural positive changes and sustainable
 returns.

Market review

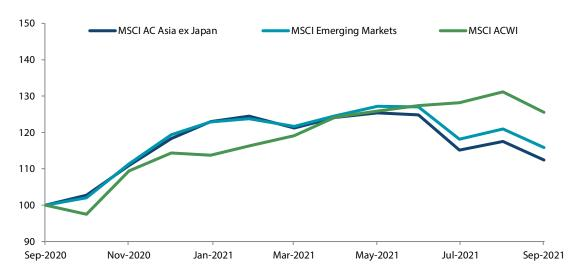
Regional equities decline in September

Asian stocks fell in September. Concerns about China's growth outlook were a key driver of sentiment, as the China Evergrande debt crisis and power outages across many of the country's manufacturing hubs dominated headlines over the month. Elsewhere, the US Federal Reserve (Fed) hinted that it could moderate its asset purchases as soon as November and stated that half its policymakers now expect an interest rate hike in 2022.



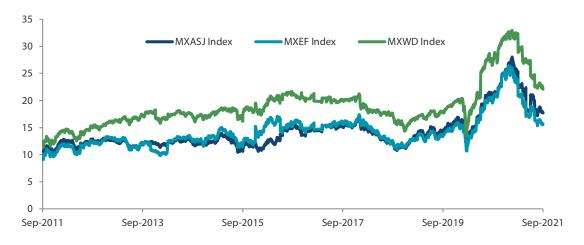
For the month, the MSCI AC Asia ex Japan Index fell 4.2% in US dollar (USD) terms. North Asia and Thailand were the biggest laggards, while Indonesia and India were the only markets to post positive USD returns in September.

Chart 1: 1-year market performance of MSCI AC Asia ex Japan versus Emerging Markets versus All Country World Index



Source: Bloomberg, 30 September 2021. Returns are in USD. Past performance is not necessarily indicative of future performance.

Chart 2: MSCI AC Asia ex Japan versus Emerging Markets versus All Country World Index price-to-earnings



Source: Bloomberg, 30 September 2021. Returns are in USD. Past performance is not necessarily indicative of future performance.

North Asia broadly underperforms

China (-5.0% in USD terms), Hong Kong (-6.1%), South Korea (-6.6%) and Taiwan (-4.1%) all saw negative returns. News of real estate developer China Evergrande Group's inability to finance its obligations roiled global markets. With more than USD 300 billion worth of liabilities, there were concerns that an Evergrande default could have knock-on effects on China's property sector and financial system. China's ongoing power shortage, which weighed on September manufacturing activity, also dampened sentiment.

In Hong Kong, casino and gaming stocks weakened after Macau's surprise proposal for stricter controls on capital outflows and concern on Hong Kong developers being asked to perform national service. South Korea saw its biggest monthly decline since March 2020. Appearing to follow in China's footsteps, the country's lawmakers made



moves to rein in internet firms with an antitrust probe against Kakao Corp and increased regulations for online platforms that advertise financial products.

Elsewhere, market sentiment in Taiwan was affected by the power rationing in some Chinese provinces where Taiwanese electronics and semiconductor companies have factories. That said, the central bank revised up Taiwan's 2021 growth outlook to 5.75% from its previous forecast of 5.08%, on the back of strong exports.

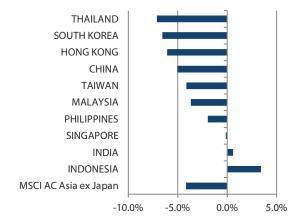
India edges higher; ASEAN sees mixed returns

India edged higher by 0.6% in USD terms, as the nation appeared to be emerging from its severe second wave of COVID-19. The federal cabinet also approved a relief package for the country's cash-strapped telecommunications sector, which will allow mobile carriers to delay payments on their debt obligations.

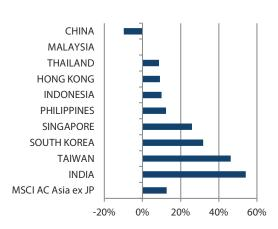
The ASEAN region saw mixed returns. Indonesia (+3.4%) was the best performer in the region, buoyed by parliamentary approval of a USD 190 billion state budget and its exports reaching a record high of USD 21.42 billion in August. Singapore (-0.1%) and the Philippines (-1.9%) reimposed restrictions amid a spike in COVID-19 cases, while Malaysia (-3.7%) reached its target of fully vaccinating 80% of the adult population. Thailand (-7.1%) saw its stocks and currency weaken after it delayed plans to reopen its major cities to tourism, as its vaccination rates fell short of targets.

Chart 3: MSCI AC Asia ex Japan Index¹

For the month ending 30 September 2021



For the year ending 30 September 2021



Source: Bloomberg, 30 September 2021

¹Note: Equity returns refer to MSCI indices quoted in USD. Returns are based on historical prices. Past performance is not necessarily indicative of future performance.

Market outlook

Leaning on disciplined stock picking approach to navigate uncertain macro conditions

Asia has endured several hurdles of late, from self-inflicted regulatory scrutiny in China to supply chain issues within technology to automobiles. This is now being coupled with monetary tightening in developed economies and rising energy prices. With the uncertain backdrop we continue to lean on our disciplined bottom-up stock picking approach to navigate these conditions, with a strong preference for companies undergoing structural positive changes and sustainable returns. In particular, the recent sharp market correction has thrown up buying opportunities in structural areas with policy support such as consumption, innovative healthcare, environment and areas of industrial technology.

Focus on environmental and industrial tech, software and innovative healthcare in China

While the market's focus in China shifted rightly towards the most vulnerable property developers, we would again highlight that this is self-inflicted and part of the authorities' efforts to shift from quantity of growth to an era of more sustainable and higher quality growth in the aim of "common prosperity". Together with province-specific Delta variant breakouts, chip shortages and now power shortages, China's economic growth is starting to slow



more abruptly, and we would watch for signs of policy easing over the next few quarters. Accordingly, our investment focus continues to be firmly aligned with the objectives of the central party, namely in areas such as environmental and industrial tech, software and innovative healthcare. We continue to evaluate several potential new ideas in China where valuations have reached much more palatable levels.

More selective in South Korea and Taiwan

The never-ending global chip shortage issues which continue to plague a myriad of industries including automakers, have been a boon for some Taiwanese and Korean tech companies. The value of chipsets continues to be at an elevated level as supply remains constrained. Weaker outlook in PC memory and global tech industry competition ramping up in the form of sizeable tech supply chain investments in the US and China are headwinds to some industry bellwethers. Hence, with valuations in tech companies still not screaming cheap, we remain selective in hardware tech but continue to find attractive opportunities in content enablers, software, and niche integrated circuit design companies.

Monitoring valuations in India, positive on digital development in ASEAN

The Indian stock market has been notably resilient in this period of volatility across other markets. As the recovery gains traction following the country's severe second COVID-19 wave, we see incrementally positive outlook commentary across our investment holdings. We are however cognizant that India is one of the more vulnerable economies in Asia to rising energy prices; as such, areas of the market with lofty valuations may become targeted for profit taking. We continue to see strong structural drivers in areas of real estate, private banks, new economy and healthcare.

As most of ASEAN continues to grapple with COVID-19 waves we would note this has dramatically accelerated digital development across these economies. There are also commendable efforts to expand renewable energy in countries such as the Philippines. These positive structural changes coupled with bottom-up investment ideas have led us to think that ASEAN could outperform for the first time in a number of years. Our positive views for the region remain concentrated in Indonesia, Philippines and Singapore for now.



Chart 4: MSCI AC Asia ex Japan price-to-earnings



Source: Bloomberg, 30 September 2021. Ratios are computed in USD. The horizontal lines represent the average (the middle line) and one standard deviation on either side of this average for the period shown. Past performance is not necessarily indicative of future performance.

Chart 5: MSCI AC Asia ex Japan price-to-book



Source: Bloomberg, 30 September 2021. Ratios are computed in USD. The horizontal lines represent the average (the middle line) and one standard deviation on either side of this average for the period shown. Past performance is not necessarily indicative of future performance.



Important information: This document is prepared by Nikko Asset Management Co., Ltd. and/or its affiliates (**Nikko AM**) and is for distribution only under such circumstances as may be permitted by applicable laws. This document does not constitute personal investment advice or a personal recommendation and it does not consider in any way the objectives, financial situation or needs of any recipients. All recipients are recommended to consult with their independent tax, financial and legal advisers prior to any investment.

This document is for information purposes only and is not intended to be an offer, or a solicitation of an offer, to buy or sell any investments or participate in any trading strategy. Moreover, the information in this document will not affect Nikko AM's investment strategy in any way. The information and opinions in this document have been derived from or reached from sources believed in good faith to be reliable but have not been independently verified. Nikko AM makes no guarantee, representation or warranty, express or implied, and accepts no responsibility or liability for the accuracy or completeness of this document. No reliance should be placed on any assumptions, forecasts, projections, estimates or prospects contained within this document. This document should not be regarded by recipients as a substitute for the exercise of their own judgment. Opinions stated in this document may change without notice.

In any investment, past performance is neither an indication nor guarantee of future performance and a loss of capital may occur. Estimates of future performance are based on assumptions that may not be realised. Investors should be able to withstand the loss of any principal investment. The mention of individual securities, sectors, regions or countries within this document does not imply a recommendation to buy or sell.

Nikko AM accepts no liability whatsoever for any loss or damage of any kind arising out of the use of all or any part of this document, provided that nothing herein excludes or restricts any liability of Nikko AM under applicable regulatory rules or requirements.

All information contained in this document is solely for the attention and use of the intended recipients. Any use beyond that intended by Nikko AM is strictly prohibited.

Japan: The information contained in this document pertaining specifically to the investment products is not directed at persons in Japan nor is it intended for distribution to persons in Japan. Registration Number: Director of the Kanto Local Finance Bureau (Financial Instruments firms) No. 368 Member Associations: The Investment Trusts Association, Japan/Japan Investment Advisers Association.

United Kingdom and rest of Europe: This document is communicated by Nikko Asset Management Europe Ltd, which is authorised and regulated in the United Kingdom by the Financial Conduct Authority (the FCA) (FRN 122084). This document constitutes a financial promotion for the purposes of the Financial Services and Markets Act 2000 (as amended) (FSMA) and the rules of the FCA in the United Kingdom, and is directed at professional clients as defined in the FCA Handbook of Rules and Guidance.

United States: This document may not be duplicated, quoted, discussed or otherwise shared without prior consent. Any offering or distribution of a Fund in the United States may only be conducted via a licensed and registered broker-dealer or a duly qualified entity. Nikko Asset Management Americas, Inc. is a United States Registered Investment Adviser.

Singapore: This document is for information to institutional investors as defined in the Securities and Futures Act (Chapter 289), and intermediaries only. Nikko Asset Management Asia Limited (Co. Reg. No. 198202562H) is regulated by the Monetary Authority of Singapore. **Hong Kong:** This document is for information to professional investors as defined in the Securities and Futures Ordinance, and intermediaries only. The contents of this document have not been reviewed by the Securities and Futures Commission or any regulatory authority in Hong Kong. Nikko Asset Management Hong Kong Limited is a licensed corporation in Hong Kong.

New Zealand: This document is issued in New Zealand by Nikko Asset Management New Zealand Limited (Company No. 606057, FSP22562). It is for the use of wholesale clients, researchers, licensed financial advisers and their authorised representatives only.

Kingdom of Bahrain: The document has not been approved by the Central Bank of Bahrain which takes no responsibility for its contents. No offer to the public to purchase the Strategy will be made in the Kingdom of Bahrain and this document is intended to be read by the addressee only and must not be passed to, issued to, or shown to the public generally.

Kuwait: This document is not for general circulation to the public in Kuwait. The Strategy has not been licensed for offering in Kuwait by the Kuwaiti Capital Markets Authority or any other relevant Kuwaiti government agency. The offering of the Strategy in Kuwait on the basis a private placement or public offering is, therefore, restricted in accordance with Decree Law No. 7 of 2010 and the bylaws thereto (as amended). No private or public offering of the Strategy is being made in Kuwait, and no agreement relating to the sale of the Strategy will be concluded in Kuwait. No marketing or solicitation or inducement activities are being used to offer or market the Strategy in Kuwait.

Kingdom of Saudi Arabia: This document is communicated by Nikko Asset Management Europe Ltd (Nikko AME), which is authorised and regulated by the Financial Services and Markets Act 2000 (as amended) (FSMA) and the rules of the Financial Conduct Authority (the FCA) in the United Kingdom (the FCA Rules). This document should not be reproduced, redistributed, or sent directly or indirectly to any other party or published in full or in part for any purpose whatsoever without a prior written permission from Nikko AME.

This document does not constitute investment advice or a personal recommendation and does not consider in any way the suitability or appropriateness of the subject matter for the individual circumstances of any recipient. In providing a person with this document, Nikko AME is not treating that person as a client for the purposes of the FCA Rules other than those relating to financial promotion and that person will not therefore benefit from any protections that would be available to such clients.

Nikko AME and its associates and/or its or their officers, directors or employees may have or have had positions or material interests, may at any time make purchases and/or sales as principal or agent, may provide or have provided corporate finance services to issuers or may provide or have provided significant advice or investment services in any investments referred to in this document or in related investments. Relevant confidential information, if any, known within any company in the Nikko AM group or Sumitomo Mitsui Trust Holdings group and not available to Nikko AME because of regulations or internal procedure is not reflected in this document. The investments mentioned in this document may not be eligible for sale in some states or countries, and they may not be suitable for all types of investors.

Oman: The information contained in this document nether constitutes a public offer of securities in the Sultanate of Oman as contemplated by the Commercial companies law of Oman (Royal decree 4/74) or the Capital Markets Law of Oman (Royal Decree80/98, nor does it constitute an offer to sell, or the solicitation of any offer to buy non-Omani securities in the Sultanate of Oman as contemplated by Article 139 of the Executive Regulations to the Capital Market law (issued by Decision No. 1/2009). This document is not intended to lead to the conclusion of any contract of whatsoever nature within the territory of the Sultanate of Oman.

Qatar (excluding QFC): The Strategies are only being offered to a limited number of investors who are willing and able to conduct an independent investigation of the risks involved in an investment in such Strategies. The document does not constitute an offer to the public and should not be reproduced, redistributed, or sent directly or indirectly to any other party or published in full or in part for any purpose whatsoever without a prior written permission from Nikko Asset Management Europe Ltd (Nikko AME). No transaction will be concluded in your jurisdiction and any inquiries regarding the Strategies should be made to Nikko AME.

Asian Equity Monthly



United Arab Emirates (excluding DIFC): This document and the information contained herein, do not constitute, and is not intended to constitute, a public offer of securities in the United Arab Emirates and accordingly should not be construed as such. The Strategy is only being offered to a limited number of investors in the UAE who are (a) willing and able to conduct an independent investigation of the risks involved in an investment in such Strategy, and (b) upon their specific request.

The Strategy has not been approved by or licensed or registered with the UAE Central Bank, the Securities and Commodities Authority or any other relevant licensing authorities or governmental agencies in the UAE. This document is for the use of the named addressee only and should not be given or shown to any other person (other than employees, agents or consultants in connection with the addressee's consideration thereoft

No transaction will be concluded in the UAE and any inquiries regarding the Strategy should be made to Nikko Asset Management Europe Ltd. **Republic of Korea:** This document is being provided for general information purposes only, and shall not, and under no circumstances is, to be construed as, an offering of financial investment products or services. Nikko AM is not making any representation with respect to the eligibility of any person to acquire any financial investment product or service. The offering and sale of any financial investment product is subject to the applicable regulations of the Republic of Korea. Any interests in a fund or collective investment scheme shall be sold after such fund is registered under the private placement registration regime in accordance with the applicable regulations of the Republic of Korea, and the offering of such registered fund shall be conducted only through a locally licensed distributor.