By the Asian Equity Team

10 September 2021

# **Summary**



- Asian stocks gained in August. While concerns about the spread of the Delta variant weighed on markets at the beginning of the month, the US Federal Reserve (Fed)'s dovish commentary and a rebound in the battered Chinese technology (tech) sector lifted sentiment towards the month-end. For the month, the MSCI AC Asia ex Japan Index gained 2.3% in US dollar (USD) terms.
- Thailand, the Philippines and India were the best performers, as their governments eased movement restrictions on the back of lower COVID-19 caseloads and death rates.
- Conversely, North Asia had a muted month. China and Hong Kong saw broadly flat returns, as worries about China's slowing economic growth and an uncertain regulatory environment weighed on sentiment. South Korea was the biggest laggard in the region: its stock market and currency weakened after it became the first Asian economy to raise interest rates since the start of the COVID-19 crisis.
- We continue to lean on our disciplined bottom-up stock picking approach
  to navigate these uncertain conditions, with a strong preference for
  companies undergoing structural positive changes and sustainable
  returns.

#### Market review

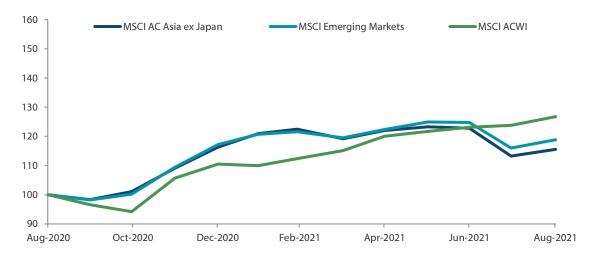
#### **Regional equities gain in August**

Asian stocks rose in August. While concerns about the spread of the Delta variant weighed on markets at the beginning of the month, the US Fed's dovish commentary towards the month-end eased investor worries about any imminent rate hikes. A rebound in the battered Chinese tech sector further lifted sentiment towards the end of August.



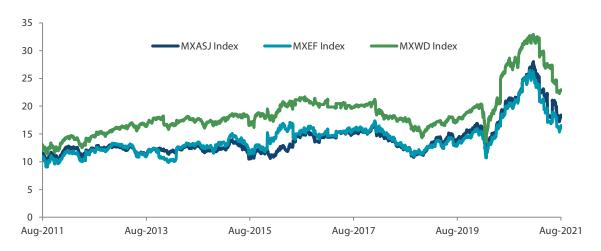
For the month, the MSCI AC Asia ex Japan Index gained 2.3% in US dollar (USD) terms with the ASEAN markets generally outperforming their North Asian counterparts. Thailand, the Philippines and India were the best performers (as measured by the MSCI indices in USD terms), while South Korea and Singapore were the biggest laggards.

Chart 1: 1-year market performance of MSCI AC Asia ex Japan versus Emerging Markets versus All Country World Index



Source: Bloomberg, 31 August 2021. Returns are in USD. Past performance is not necessarily indicative of future performance.

Chart 2: MSCI AC Asia ex Japan versus Emerging Markets versus All Country World Index price-to-earnings



Source: Bloomberg, 31 August 2021. Returns are in USD. Past performance is not necessarily indicative of future performance.

## India and the ASEAN markets outperform, with the exception of Singapore

In the ASEAN region, Thailand (+11.5% in USD terms), the Philippines (+11.3%), Malaysia (+8.4%) and Indonesia (+7.9%) all rebounded from last month's weakness, with their governments easing movement restrictions on the back of lower COVID-19 caseloads and death rates. Conversely, despite encouraging Q2 GDP growth of 14.7% year-on-year (YoY) and the number of the population's fully vaccinated individuals exceeding the 80% milestone, Singapore was the only market to post a negative return of -1.2%, as its banking stocks were hit by profit-taking.

India saw a solid gain of 10.9% in August, as its economic activity picked up alongside a gradual easing of COVID-19-related restrictions. The country's GDP growth for the June quarter rose by a record 20.1% YoY, owing to a weak



base last year and improved farm output and industrial activity. Prime Minister Narendra Modi pledged to spend 100 trillion rupees on a national infrastructure plan aimed at increasing productivity and creating jobs.

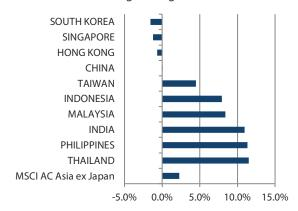
### **North Asia broadly underperforms**

Elsewhere, North Asia had a muted month. Taiwan (+4.5%) was the only market with a positive return in August. Despite index provider MSCI's decision to lower Taiwan's weighting in two of its major indices effective 31 August, gains were led by large cap stocks such as chipmaker Taiwan Semiconductor Manufacturing Co (TSMC) as concerns eased over US Fed rate hikes. China (+0.0%) and Hong Kong (-0.7%) saw broadly flat returns, as worries about China's slowing economic growth and an uncertain regulatory environment weighed on sentiment. Meanwhile, there was some respite after the Chinese central bank made its biggest weekly cash injection into the banking system in the month, while local authorities also urged more financial support for retail and trading firms.

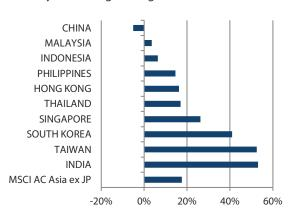
South Korea, which was the worst performer in the region, declined by 1.6% in USD terms in August. Its stock market and currency weakened after it became the first Asian economy to raise interest rates since the start of the COVID-19 crisis. The central bank raised its policy rate by 25 basis points (bps) to 0.75% from a record low of 0.5%, in an attempt to curb rising household debt and inflation.

Chart 3: MSCI AC Asia ex Japan Index<sup>1</sup>

For the month ending 31 August 2021



For the year ending 31 August 2021



Source: Bloomberg, 31 August 2021

<sup>1</sup>Note: Equity returns refer to MSCI indices quoted in USD. Returns are based on historical prices. Past performance is not necessarily indicative of future performance.

#### Market outlook

### Leaning on disciplined stock picking approach to navigate uncertain macro conditions

The Delta variant outbreak in Asia and the region's predominant zero tolerance approach to the pandemic has put a dampener on its economic recovery. That North Asia has been ahead of its Western peers in credit tightening also suggests that we are likely past the peak of near-term economic growth. All eyes are now on how policymakers would react to slower growth, with Asia well positioned to ease ahead of the rest of the world. With the macro backdrop far from certain, we continue to lean on our disciplined bottom-up stock picking approach to navigate these uncertain conditions, with a strong preference for companies undergoing structural positive changes and sustainable returns. In particular, the recent sharp market correction has thrown up opportunities in structural areas with policy support such as consumption, innovative healthcare, environment and areas of industrial technology.

#### Focus on environmental and industrial tech, software and innovative healthcare in China

Apart from the impact of the Delta variant on its economy, China's economic slowdown has been in part self-inflicted by aggressive domestic credit and regulatory tightening. Whilst the nature of these regulatory measures has been widely discussed in Western media, we are of the view that the recent regulations are merely an extension



of China's shift from quantity of growth to an era of more sustainable and higher quality growth. Saliently, much of the recent regulations stem from the government's desire to reduce its chronic income inequality problem, a debilitating issue that the West itself has hitherto no solutions for. Regulations targeted at reducing the high cost of living ultimately constitute a transfer of wealth to consumers, who are increasingly playing a more pivotal role in the Chinese economy. What is also clear in the current regulatory cycle is China's deep desire for energy, technology and food independence. Accordingly, our investment focus continues to be firmly aligned with these objectives of the Central Party, namely in areas such as environmental and industrial tech, software and innovative healthcare.

#### More selective in South Korea and Taiwan

The never-ending global chip shortage issues, which continue to plague a myriad of industries including automakers, have been a boon for some Taiwanese and Korean tech companies. The value of chipsets continues to be at an elevated level as supply remains constrained. Unfortunately, increasing COVID-19 caseloads in Korea and Taiwan makes selecting winners complicated. Further, global tech industry competition is also ramping up in the form of sizeable tech supply chain investments in the US. Hence, with valuations in tech companies still not screaming cheap, we remain selective in hardware tech but continue to find attractive opportunities in content creation, healthcare, and some of the tech sub-sectors.

#### Rise of internet economy in India and ASEAN should present opportunities

The constant focus on slow vaccination rates in ASEAN and India is perhaps misplaced in our opinion, and risks missing the point that most of the region is much closer to full immunity (through infection rather than vaccinations) than other parts of the world. Indeed, the trend of COVID-19 cases and deaths suggest that the worst is behind us.

What we are focused on is the rise of the region's internet economy. The industry's inflection point happened over the last few years with the roll out of the region's 5G network, rapid smartphone penetration and cheap data plans, which have together democratized internet access to a young tech-savvy population in India and ASEAN. The digitization of businesses and small and medium enterprises (SMEs) in recent years have also been a key enabler for the rise of the internet economy. What is also different this time is that the entrepreneurial start up scene has been much more vibrant with free-flowing funding. Many innovative internet companies are now queuing up to list following the successful IPOs of companies such as Zomato and SEA. For stock pickers like ourselves, these IPOs would make up a rich pool of good quality innovative companies with long term sustainable returns.

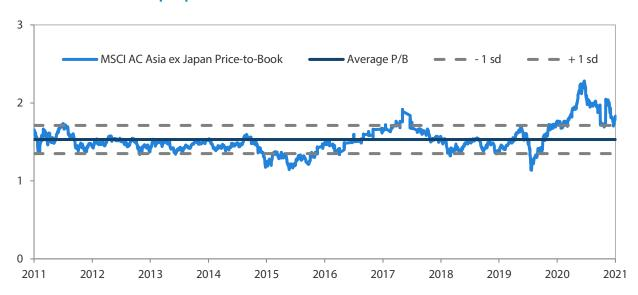


**Chart 4: MSCI AC Asia ex Japan price-to-earnings** 



Source: Bloomberg, 31 August 2021. Ratios are computed in USD. The horizontal lines represent the average (the middle line) and one standard deviation on either side of this average for the period shown. Past performance is not necessarily indicative of future performance.

Chart 5: MSCI AC Asia ex Japan price-to-book



Source: Bloomberg, 31 August 2021. Ratios are computed in USD. The horizontal lines represent the average (the middle line) and one standard deviation on either side of this average for the period shown. Past performance is not necessarily indicative of future performance.



**Important information:** This document is prepared by Nikko Asset Management Co., Ltd. and/or its affiliates (**Nikko AM**) and is for distribution only under such circumstances as may be permitted by applicable laws. This document does not constitute personal investment advice or a personal recommendation and it does not consider in any way the objectives, financial situation or needs of any recipients. All recipients are recommended to consult with their independent tax, financial and legal advisers prior to any investment.

This document is for information purposes only and is not intended to be an offer, or a solicitation of an offer, to buy or sell any investments or participate in any trading strategy. Moreover, the information in this document will not affect Nikko AM's investment strategy in any way. The information and opinions in this document have been derived from or reached from sources believed in good faith to be reliable but have not been independently verified. Nikko AM makes no guarantee, representation or warranty, express or implied, and accepts no responsibility or liability for the accuracy or completeness of this document. No reliance should be placed on any assumptions, forecasts, projections, estimates or prospects contained within this document. This document should not be regarded by recipients as a substitute for the exercise of their own judgment. Opinions stated in this document may change without notice.

In any investment, past performance is neither an indication nor guarantee of future performance and a loss of capital may occur. Estimates of future performance are based on assumptions that may not be realised. Investors should be able to withstand the loss of any principal investment. The mention of individual securities, sectors, regions or countries within this document does not imply a recommendation to buy or sell.

Nikko AM accepts no liability whatsoever for any loss or damage of any kind arising out of the use of all or any part of this document, provided that nothing herein excludes or restricts any liability of Nikko AM under applicable regulatory rules or requirements.

All information contained in this document is solely for the attention and use of the intended recipients. Any use beyond that intended by Nikko AM is strictly prohibited.

**Japan:** The information contained in this document pertaining specifically to the investment products is not directed at persons in Japan nor is it intended for distribution to persons in Japan. Registration Number: Director of the Kanto Local Finance Bureau (Financial Instruments firms) No. 368 Member Associations: The Investment Trusts Association, Japan/Japan Investment Advisers Association.

United Kingdom and rest of Europe: This document is communicated by Nikko Asset Management Europe Ltd, which is authorised and regulated in the United Kingdom by the Financial Conduct Authority (the FCA) (FRN 122084). This document constitutes a financial promotion for the purposes of the Financial Services and Markets Act 2000 (as amended) (FSMA) and the rules of the FCA in the United Kingdom, and is directed at professional clients as defined in the FCA Handbook of Rules and Guidance.

**United States:** This document may not be duplicated, quoted, discussed or otherwise shared without prior consent. Any offering or distribution of a Fund in the United States may only be conducted via a licensed and registered broker-dealer or a duly qualified entity. Nikko Asset Management Americas, Inc. is a United States Registered Investment Adviser.

**Singapore:** This document is for information to institutional investors as defined in the Securities and Futures Act (Chapter 289), and intermediaries only. Nikko Asset Management Asia Limited (Co. Reg. No. 198202562H) is regulated by the Monetary Authority of Singapore. **Hong Kong:** This document is for information to professional investors as defined in the Securities and Futures Ordinance, and intermediaries only. The contents of this document have not been reviewed by the Securities and Futures Commission or any regulatory authority in Hong Kong. Nikko Asset Management Hong Kong Limited is a licensed corporation in Hong Kong.

**New Zealand:** This document is issued in New Zealand by Nikko Asset Management New Zealand Limited (Company No. 606057, FSP22562). It is for the use of wholesale clients, researchers, licensed financial advisers and their authorised representatives only.

**Kingdom of Bahrain:** The document has not been approved by the Central Bank of Bahrain which takes no responsibility for its contents. No offer to the public to purchase the Strategy will be made in the Kingdom of Bahrain and this document is intended to be read by the addressee only and must not be passed to, issued to, or shown to the public generally.

**Kuwait:** This document is not for general circulation to the public in Kuwait. The Strategy has not been licensed for offering in Kuwait by the Kuwaiti Capital Markets Authority or any other relevant Kuwaiti government agency. The offering of the Strategy in Kuwait on the basis a private placement or public offering is, therefore, restricted in accordance with Decree Law No. 7 of 2010 and the bylaws thereto (as amended). No private or public offering of the Strategy is being made in Kuwait, and no agreement relating to the sale of the Strategy will be concluded in Kuwait. No marketing or solicitation or inducement activities are being used to offer or market the Strategy in Kuwait.

**Kingdom of Saudi Arabia:** This document is communicated by Nikko Asset Management Europe Ltd (Nikko AME), which is authorised and regulated by the Financial Services and Markets Act 2000 (as amended) (FSMA) and the rules of the Financial Conduct Authority (the FCA) in the United Kingdom (the FCA Rules). This document should not be reproduced, redistributed, or sent directly or indirectly to any other party or published in full or in part for any purpose whatsoever without a prior written permission from Nikko AME.

This document does not constitute investment advice or a personal recommendation and does not consider in any way the suitability or appropriateness of the subject matter for the individual circumstances of any recipient. In providing a person with this document, Nikko AME is not treating that person as a client for the purposes of the FCA Rules other than those relating to financial promotion and that person will not therefore benefit from any protections that would be available to such clients.

Nikko AME and its associates and/or its or their officers, directors or employees may have or have had positions or material interests, may at any time make purchases and/or sales as principal or agent, may provide or have provided corporate finance services to issuers or may provide or have provided significant advice or investment services in any investments referred to in this document or in related investments. Relevant confidential information, if any, known within any company in the Nikko AM group or Sumitomo Mitsui Trust Holdings group and not available to Nikko AME because of regulations or internal procedure is not reflected in this document. The investments mentioned in this document may not be eligible for sale in some states or countries, and they may not be suitable for all types of investors.

**Oman:** The information contained in this document nether constitutes a public offer of securities in the Sultanate of Oman as contemplated by the Commercial companies law of Oman (Royal decree 4/74) or the Capital Markets Law of Oman (Royal Decree80/98, nor does it constitute an offer to sell, or the solicitation of any offer to buy non-Omani securities in the Sultanate of Oman as contemplated by Article 139 of the Executive Regulations to the Capital Market law (issued by Decision No. 1/2009). This document is not intended to lead to the conclusion of any contract of whatsoever nature within the territory of the Sultanate of Oman.

**Qatar (excluding QFC):** The Strategies are only being offered to a limited number of investors who are willing and able to conduct an independent investigation of the risks involved in an investment in such Strategies. The document does not constitute an offer to the public and should not be reproduced, redistributed, or sent directly or indirectly to any other party or published in full or in part for any purpose whatsoever without a prior written permission from Nikko Asset Management Europe Ltd (Nikko AME). No transaction will be concluded in your jurisdiction and any inquiries regarding the Strategies should be made to Nikko AME.

# **Asian Equity Monthly**



**United Arab Emirates (excluding DIFC):** This document and the information contained herein, do not constitute, and is not intended to constitute, a public offer of securities in the United Arab Emirates and accordingly should not be construed as such. The Strategy is only being offered to a limited number of investors in the UAE who are (a) willing and able to conduct an independent investigation of the risks involved in an investment in such Strategy, and (b) upon their specific request.

The Strategy has not been approved by or licensed or registered with the UAE Central Bank, the Securities and Commodities Authority or any other relevant licensing authorities or governmental agencies in the UAE. This document is for the use of the named addressee only and should not be given or shown to any other person (other than employees, agents or consultants in connection with the addressee's consideration thereoft

No transaction will be concluded in the UAE and any inquiries regarding the Strategy should be made to Nikko Asset Management Europe Ltd. **Republic of Korea:** This document is being provided for general information purposes only, and shall not, and under no circumstances is, to be construed as, an offering of financial investment products or services. Nikko AM is not making any representation with respect to the eligibility of any person to acquire any financial investment product or service. The offering and sale of any financial investment product is subject to the applicable regulations of the Republic of Korea. Any interests in a fund or collective investment scheme shall be sold after such fund is registered under the private placement registration regime in accordance with the applicable regulations of the Republic of Korea, and the offering of such registered fund shall be conducted only through a locally licensed distributor.