# Asian Equity Monthly December 2020

By the Asian Equity Team

# Summary

- Asian stocks turned in solid gains in December, buoyed by optimism about a vaccine-led global economic rebound, fresh US fiscal stimulus and robust economic data from China. The MSCI AC Asia ex Japan Index rose 6.8% in US dollar (USD) terms over the month.
- South Korea, Taiwan and India were the best performers in December. Investors bet on a swifter economic recovery in South Korea and India, while Taiwan was boosted by strength in its semiconductor stocks.
- China lagged its regional peers, dragged by technology shares after Beijing launched an anti-trust probe into Jack Ma's Alibaba Group. There were also signs of tension between the US and China, with Washington set to add dozens of Chinese companies to a trade blacklist.
- We maintain our focus on the structural positive changes brought about by the pandemic. We continue to see opportunities to gain exposure to quality companies which would enjoy more sustainable returns as a result of these changes. These include domestic-focused companies in structural growth areas of software, automation, healthcare and insurance.

# Market review

### Regional stocks lifted by hopes of a vaccine-led global economic rebound

Asian stocks ended 2020 strongly after turning in solid gains in December. During the month, market sentiment continued to be buoyed by optimism about a vaccine-led global economic rebound, as several countries around the world started to roll out mass vaccination against the coronavirus. Fresh US fiscal stimulus and robust economic data from China also cheered investors ahead of the year-end holiday period.

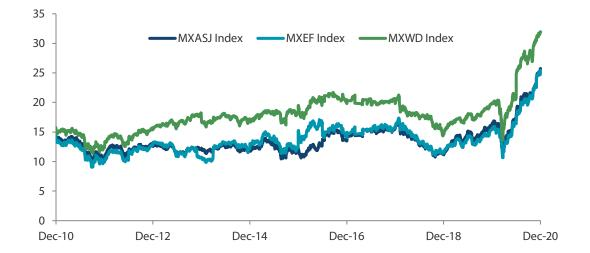
15 January 2021

For the month, the MSCI AC Asia ex Japan Index surged 6.8% in US dollar (USD) terms, outperforming the MSCI AC World Index, which rose 4.2%. Within the region, South Korea, Taiwan and India were the best performers in USD terms (as measured by the MSCI indices), while Singapore, China and Thailand were the laggards.





Source: Bloomberg, 31 December 2020. Returns are in USD. Past performance is not necessarily indicative of future performance.



### Chart 2: MSCI AC Asia ex Japan versus Emerging Markets versus All Country World Index price-to-earnings

Source: Bloomberg, 31 December 2020. Returns are in USD. Past performance is not necessarily indicative of future performance.

#### South Korea and Taiwan outperform

In South Korea, stocks jumped 16.6% in USD terms in December, driven by the strong performance of index heavyweight Samsung Electronics, as investors bet on a swifter economic recovery in the country. South Korea's December exports expanded at their fastest pace in 26 months, owing to strong global demand for chips, display sets and mobile devices.

Likewise, Taiwanese stocks performed well for the month, rising 10.5% in USD terms, led by giant chipmaker Taiwan Semiconductor Manufacturing Company and other semiconductor names. Taiwan's manufacturing purchasing managers index (PMI) rose for the sixth straight month in December, recording its strongest reading since January 2011.

#### India tracks the regional upswing

In India, stocks turned in USD gains of 10.2% in December, as signs of economic recovery and positive developments on the COVID-19 vaccine front continued to support the market. India's manufacturing PMI rose slightly to 56.4 in December from November's 56.3. During the month, Moody's raised India's economic growth forecast for 2021 from 8.1% to 8.6%.

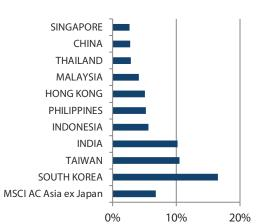
#### Singapore, Thailand and China lag

In the ASEAN region, all equity markets turned in positive returns in December. Indonesia, the Philippines and Malaysia saw decent USD gains of 5.6%, 5.2% and 4.1%, respectively, for the month; on the other hand, Thailand and Singapore delivered dreary USD returns of 2.9% and 2.7%, respectively. In Indonesia, the government forecast that GDP will grow between 4.4% and 6.1% in 2021, largely driven by an expected recovery in consumer spending after vaccines become widely available and fiscal stimulus packages take effect. Elsewhere, Singapore's economy, according to preliminary data, shrank by a record 5.8% in 2020 and 3.8% in the fourth quarter from a year earlier, surpassing consensus expectations.

In China, stocks lagged their regional peers and returned 2.8% in USD terms in December; gains were tempered by technology (tech) shares after Beijing launched an anti-trust probe into Jack Ma's Alibaba Group. There were also signs of tension between the US and China throughout the month, with Washington set to add dozens of Chinese companies to a trade blacklist. In Hong Kong, stocks tracked the regional upswing and delivered USD gains of 5.1% for the month.

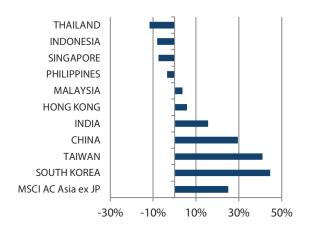
#### Chart 3: MSCI AC Asia ex Japan Index<sup>1</sup>

For the month ending 31 December 2020



For the year ending 31 December 2020

Nikko Asset Management



Source: Bloomberg, 31 December 2020

<sup>1</sup>Note: Equity returns refer to MSCI indices quoted in USD. Returns are based on historical prices. Past performance is not necessarily indicative of future performance.

# Market outlook

#### Global economic recovery looks set to continue apace

As we turn the page on a turbulent 2020, with vaccines being rolled out as we speak, there are many positives to look forward to in 2021. Notwithstanding the persistently high number of COVID-19 cases and lockdown in parts of the West, the global economic recovery looks set to continue apace, although it could be some time before the

large output gap is closed. Where we are focused on are the structural positive changes as a result of the pandemic. An area of change we have observed is the reforms initiated during the heights of the pandemic, as Asia saw the crisis as an opportunity to push through changes, especially in countries such as China and India. We have also been sensitive to permanent changes in consumer and corporate behaviour post the pandemic, and we continue to see good opportunities in quality companies which would enjoy more sustainable returns as a result of these changes. These include domestic-focused companies in structural growth areas of software, automation, healthcare and insurance.

#### China maintains commitment to transform its economy

For all of its troubles with Donald Trump's US, China has not neglected its commitment to transform its economy. That for the first time ever China does not have an explicit economic growth target in its 14th Five-Year Plan is significant in its shift from "quantity to quality". The much discussed "dual circulation" strategy at its core is about China's endeavour to remain open to the world (international circulation), while engineering a shift from infrastructure-led growth to innovation- and consumption-led growth domestically (domestic circulation). In the shorter term, the prudence of the regime to tighten ahead of any over-exuberance bodes well for the country's longer-term sustainable growth. Accordingly, we continue to favour areas of improving domestic demand, localisation and strategic industry development.

#### Focusing on private sector banks, digital services and logistics in India

Similar to China, India is also determined not to waste a crisis as it makes structural improvements to its economy. Indian Prime Minister Narendra Modi's government has proactively pushed through labour and agriculture reforms during the pandemic, all of which could be transformative if executed well. Labour reforms have relaxed onerous restrictions on lay-offs, fixed-term employment and unions, thereby boosting efficiency and encouraging investments in labour-intensive sectors. Agriculture is one such sector which would also benefit from the recent passage of reforms announced in May via a much-needed investment in the supply chain, which makes it more efficient. We continue to focus on sub-sectors benefiting from trends such as market consolidation, formalisation and companies that reduce the friction of doing business, namely private sector banks, digital services and logistics.

#### South Korea and Taiwan at the forefront of innovation and technology

At the forefront of innovation and technology, many South Korean and Taiwanese companies are poised to be big beneficiaries of the permanent change in consumer and corporate behaviour. Whether it is in the increasing demand for technology, healthcare, industrial automation or clean energy, many South Korean and Taiwanese companies have positioned themselves to be critical parts of the supply chain in these structural areas.

#### **Selective in ASEAN**

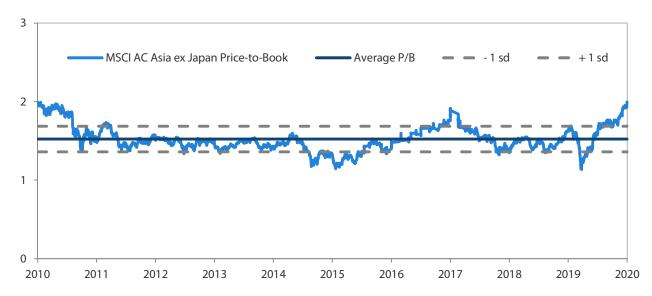
Parts of ASEAN have been some of the hardest hit during the pandemic. However, with mobility restrictions easing and vaccines being rolled out, these are also countries poised to bounce back the hardest as "normalisation" gets underway, although it might take time. While we expect strong upwards revisions in terms of earnings and economic activities, we continue to be selective and focus on areas where there could be sustainability of returns post recovery, such as electric vehicle materials and high-quality banks, both of which we have found in Indonesia.

#### Chart 4: MSCI AC Asia ex Japan price-to-earnings



Source: Bloomberg, 31 December 2020. Ratios are computed in USD. The horizontal lines represent the average (the middle line) and one standard deviation on either side of this average for the period shown. Past performance is not necessarily indicative of future performance.

#### Chart 5: MSCI AC Asia ex Japan price-to-book



Source: Bloomberg, 31 December 2020. Ratios are computed in USD. The horizontal lines represent the average (the middle line) and one standard deviation on either side of this average for the period shown. Past performance is not necessarily indicative of future performance.



**Important information:** This document is prepared by Nikko Asset Management Co., Ltd. and/or its affiliates (**Nikko AM**) and is for distribution only under such circumstances as may be permitted by applicable laws. This document does not constitute personal investment advice or a personal recommendation and it does not consider in any way the objectives, financial situation or needs of any recipients. All recipients are recommended to consult with their independent tax, financial and legal advisers prior to any investment.

This document is for information purposes only and is not intended to be an offer, or a solicitation of an offer, to buy or sell any investments or participate in any trading strategy. Moreover, the information in this document will not affect Nikko AM's investment strategy in any way. The information and opinions in this document have been derived from or reached from sources believed in good faith to be reliable but have not been independently verified. Nikko AM makes no guarantee, representation or warranty, express or implied, and accepts no responsibility or liability for the accuracy or completeness of this document. No reliance should be placed on any assumptions, forecasts, projections, estimates or prospects contained within this document. This document should not be regarded by recipients as a substitute for the exercise of their own judgment. Opinions stated in this document may change without notice.

In any investment, past performance is neither an indication nor guarantee of future performance and a loss of capital may occur. Estimates of future performance are based on assumptions that may not be realised. Investors should be able to withstand the loss of any principal investment. The mention of individual securities, sectors, regions or countries within this document does not imply a recommendation to buy or sell.

Nikko AM accepts no liability whatsoever for any loss or damage of any kind arising out of the use of all or any part of this document, provided that nothing herein excludes or restricts any liability of Nikko AM under applicable regulatory rules or requirements.

All information contained in this document is solely for the attention and use of the intended recipients. Any use beyond that intended by Nikko AM is strictly prohibited.

Japan: The information contained in this document pertaining specifically to the investment products is not directed at persons in Japan nor is it intended for distribution to persons in Japan. Registration Number: Director of the Kanto Local Finance Bureau (Financial Instruments firms) No. 368 Member Associations: The Investment Trusts Association, Japan/Japan Investment Advisers Association.

United Kingdom and rest of Europe: This document is communicated by Nikko Asset Management Europe Ltd, which is authorised and regulated in the United Kingdom by the Financial Conduct Authority (the FCA) (FRN 122084). This document constitutes a financial promotion for the purposes of the Financial Services and Markets Act 2000 (as amended) (FSMA) and the rules of the FCA in the United Kingdom, and is directed at professional clients as defined in the FCA Handbook of Rules and Guidance.

**United States:** This document may not be duplicated, quoted, discussed or otherwise shared without prior consent. Any offering or distribution of a Fund in the United States may only be conducted via a licensed and registered broker-dealer or a duly qualified entity. Nikko Asset Management Americas, Inc. is a United States Registered Investment Adviser.

**Singapore:** This document is for information to institutional investors as defined in the Securities and Futures Act (Chapter 289), and intermediaries only. Nikko Asset Management Asia Limited (Co. Reg. No. 198202562H) is regulated by the Monetary Authority of Singapore. **Hong Kong:** This document is for information to professional investors as defined in the Securities and Futures Ordinance, and intermediaries only. The contents of this document have not been reviewed by the Securities and Futures Commission or any regulatory authority in Hong Kong. Nikko Asset Management Hong Kong Limited is a licensed corporation in Hong Kong.

Australia: This document is issued in Australia by Nikko AM Limited (ABN 99 003 376 252, AFSL 237563). It is for the use of wholesale clients, researchers, licensed financial advisers and their authorised representatives only.

**New Zealand:** This document is issued in New Zealand by Nikko Asset Management New Zealand Limited (Company No. 606057, FSP22562). It is for the use of wholesale clients, researchers, licensed financial advisers and their authorised representatives only.

**Kingdom of Bahrain:** The document has not been approved by the Central Bank of Bahrain which takes no responsibility for its contents. No offer to the public to purchase the Strategy will be made in the Kingdom of Bahrain and this document is intended to be read by the addressee only and must not be passed to, issued to, or shown to the public generally.

**Kuwait:** This document is not for general circulation to the public in Kuwait. The Strategy has not been licensed for offering in Kuwait by the Kuwaiti Capital Markets Authority or any other relevant Kuwaiti government agency. The offering of the Strategy in Kuwait on the basis a private placement or public offering is, therefore, restricted in accordance with Decree Law No. 7 of 2010 and the bylaws thereto (as amended). No private or public offering of the Strategy is being made in Kuwait, and no agreement relating to the sale of the Strategy will be concluded in Kuwait. No marketing or solicitation or inducement activities are being used to offer or market the Strategy in Kuwait.

**Kingdom of Saudi Arabia:** This document is communicated by Nikko Asset Management Europe Ltd (Nikko AME), which is authorised and regulated by the Financial Services and Markets Act 2000 (as amended) (FSMA) and the rules of the Financial Conduct Authority (the FCA) in the United Kingdom (the FCA Rules). This document should not be reproduced, redistributed, or sent directly or indirectly to any other party or published in full or in part for any purpose whatsoever without a prior written permission from Nikko AME.

This document does not constitute investment advice or a personal recommendation and does not consider in any way the suitability or appropriateness of the subject matter for the individual circumstances of any recipient. In providing a person with this document, Nikko AME is not treating that person as a client for the purposes of the FCA Rules other than those relating to financial promotion and that person will not therefore benefit from any protections that would be available to such clients.

Nikko AME and its associates and/or its or their officers, directors or employees may have or have had positions or material interests, may at any time make purchases and/or sales as principal or agent, may provide or have provided corporate finance services to issuers or may provide or have provided significant advice or investment services in any investments referred to in this document or in related investments. Relevant confidential information, if any, known within any company in the Nikko AM group or Sumitomo Mitsui Trust Holdings group and not available to Nikko AME because of regulations or internal procedure is not reflected in this document. The investments mentioned in this document may not be eligible for sale in some states or countries, and they may not be suitable for all types of investors.

**Oman:** The information contained in this document nether constitutes a public offer of securities in the Sultanate of Oman as contemplated by the Commercial companies law of Oman (Royal decree 4/74) or the Capital Markets Law of Oman (Royal Decree80/98, nor does it constitute an offer to sell, or the solicitation of any offer to buy non-Omani securities in the Sultanate of Oman as contemplated by Article 139 of the Executive Regulations to the Capital Market law (issued by Decision No. 1/2009). This document is not intended to lead to the conclusion of any contract of whatsoever nature within the territory of the Sultanate of Oman.

**Qatar (excluding QFC):** The Strategies are only being offered to a limited number of investors who are willing and able to conduct an independent investigation of the risks involved in an investment in such Strategies. The document does not constitute an offer to the public and should not be reproduced, redistributed, or sent directly or indirectly to any other party or published in full or in part for any purpose whatsoever without a prior written permission from Nikko Asset Management Europe Ltd (Nikko AME). No transaction will be concluded in your jurisdiction and any inquiries regarding the Strategies should be made to Nikko AME.



United Arab Emirates (excluding DIFC): This document and the information contained herein, do not constitute, and is not intended to constitute, a public offer of securities in the United Arab Emirates and accordingly should not be construed as such. The Strategy is only being offered to a limited number of investors in the UAE who are (a) willing and able to conduct an independent investigation of the risks involved in an investment in such Strategy, and (b) upon their specific request.

The Strategy has not been approved by or licensed or registered with the UAE Central Bank, the Securities and Commodities Authority or any other relevant licensing authorities or governmental agencies in the UAE. This document is for the use of the named addressee only and should not be given or shown to any other person (other than employees, agents or consultants in connection with the addressee's consideration thereof).

No transaction will be concluded in the UAE and any inquiries regarding the Strategy should be made to Nikko Asset Management Europe Ltd. **Republic of Korea:** This document is being provided for general information purposes only, and shall not, and under no circumstances is, to be construed as, an offering of financial investment products or services. Nikko AM is not making any representation with respect to the eligibility of any person to acquire any financial investment product or service. The offering and sale of any financial investment product is subject to the applicable regulations of the Republic of Korea. Any interests in a fund or collective investment scheme shall be sold after such fund is registered under the private placement registration regime in accordance with the applicable regulations of the Republic of Korea, and the offering of such registered fund shall be conducted only through a locally licensed distributor.