By the Asian Equity Team

23 September 2020

Summary



- Asian stocks posted gains for the third consecutive month, boosted by positive COVID-19 vaccine developments around the world, the persistently weak US dollar (USD) and resilient Chinese economic data. The MSCI AC Asia ex Japan Index gained 3.5% in US dollar (USD) terms over the month.
- Hong Kong and China were the best-performing markets, surging 7.9% and 5.7%, respectively, in USD terms in August after the US and China reaffirmed their commitment to the "Phase One" trade deal. Market sentiment was also supported by upbeat Chinese economic data and Beijing's latest reforms to bolster its capital markets.
- Conversely, Taiwanese stocks sank 1.8% in USD terms. Shares of its chip
 makers slumped on the back of fresh US sanctions against Chinese
 telecom giant Huawei. In the ASEAN region, stock markets saw mixed
 returns. Indonesia and Singapore were the best performing ASEAN
 markets, while Malaysia and Thailand lagged.
- We continue to find evidence that Asia has, in general, handled the COVID-19 pandemic relatively well, whilst using less fiscal and monetary support than Western developed and emerging markets. We think this paves the way for continued structural growth across Asia. We continue to favour structural beneficiaries including software, healthcare, financial inclusion, industrial automation and renewables, while being mindful of valuations.



Market Review

Regional stocks surge, outpacing gains of global equities

Asian stocks continued their winning streak in August, turning in strong gains for the third consecutive month, boosted by positive COVID-19 vaccine developments around the world, the persistently weak US dollar (USD) and resilient Chinese economic data.

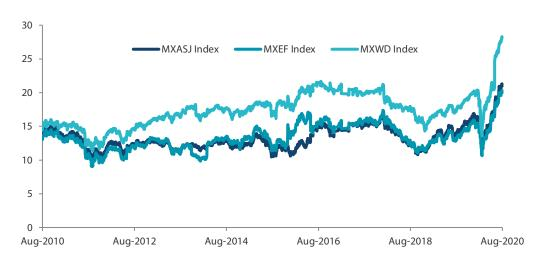
Shrugging off the escalating US-China tensions and the resurgence of COVID-19 cases in the region, the MSCI AC Asia ex Japan Index rose 3.5% in USD terms in August. Within the region, Hong Kong and China were the month's best performing markets (as measured by the MSCI indices in USD terms), while Malaysia, Thailand and Taiwan were the worst performers.

Chart 1: 1-year market performance of MSCI AC Asia ex Japan versus Emerging Markets versus All Country World Index



Source: Bloomberg, 31 August 2020. Returns are in USD. Past performance is not necessarily indicative of future performance.

Chart 2: MSCI AC Asia ex Japan versus Emerging Markets versus All Country World Index price-to-earnings



Source: Bloomberg, 31 August 2020. Returns are in USD. Past performance is not necessarily indicative of future performance.



Hong Kong and China outperform

In Hong Kong and China, stocks surged 7.9% and 5.7%, respectively, in USD terms for the month after the US and China reaffirmed their commitment to the "Phase One" trade deal. Market sentiment was also supported by Beijing's latest reforms to bolster its capital markets, with new reforms introduced by the Shenzhen Stock Exchange, and upbeat Chinese economic data, especially the Caixin China General Manufacturing Purchasing Managers Index, which rose to 53.1 in August from July's 52.8.

India and South Korea see positive returns; Taiwan dip

In India, notwithstanding the country's rising coronavirus cases, stocks still managed to climb 3.5% in USD terms in August, buoyed by better-than-expected 2Q20 corporate results. Although India reported dismal 2Q20 GDP numbers, which contracted 23.9% year-on-year (YoY), investors were optimistic that the worst was over, as there were incremental improvements in India's economic data.

In South Korea, despite a fresh outbreak of domestic COVID-19 cases, stocks turned in USD gains of 2.1% for the month, supported by the strong performance of technology, electric vehicle-related and biopharmaceutical stocks. Taiwanese stocks, on the other hand, sank 1.8% in USD terms for the month, weighed down by the slump in shares of Mediatek and other Taiwanese chip makers, all of which will no longer be able to supply chips (using US technology) to Huawei from mid-September due to fresh US sanctions against the Chinese telecom giant.

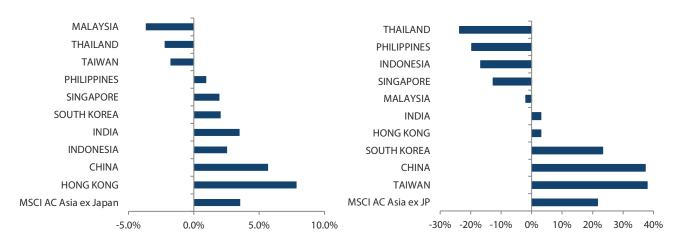
Mixed returns for ASEAN markets

In the ASEAN region, stock markets saw mixed returns in August. Indonesia (+2.5% in USD terms) and Singapore (+2.0%) were the best performing ASEAN markets; the Philippines eked out gains of 1.0%; while Malaysia (-3.5%) and Thailand (-2.2%) were the worst performers. During the month, Bank Indonesia announced additional macro measures to support the country's economic recovery, while the Singapore government announced an additional SGD 8 billion of fiscal support measures to preserve and create jobs. Elsewhere, Thailand experienced street protests against its government and the monarchy, with students and protesters calling for systemic democratic reforms.

Chart 3: MSCI AC Asia ex Japan Index¹

For the month ending 31 August 2020

For the period from 31 August 2019 to 31 August 2020



Source: Bloomberg, 31 August 2020

¹Note: Equity returns refer to MSCI indices quoted in USD. Returns are based on historical prices. Past performance is not necessarily indicative of future performance.



Market Outlook

Investing in structural beneficiaries

We continue to find evidence that Asia has, in general, handled the COVID-19 pandemic relatively well, whilst using less fiscal and monetary support than Western developed and emerging markets. We think this paves the way for continued structural growth across Asia, which is also seeing ongoing reforms in key markets. External factors such as rising geopolitical tension ahead of US elections, the ultra-loose global liquidity environment and the prospect of vaccines are important drivers to monitor and have implications for both sector and stock selection going forward. In such an environment, we continue to favour structural beneficiaries including software, healthcare, financial inclusion, industrial automation and renewables, while being mindful of valuation.

Finding opportunities in software, automation, healthcare and insurance

China's continued commitment to quality over quantity was exemplified by its support measures in the wake of COVID-19, focusing on areas of strategic investment for the future. This is a big positive change versus the response post the Global Financial Crisis (GFC); so much so that concerns have shifted to when the local market liquidity may be withdrawn. US anti-China rhetoric and policy action, with a focus on the technology and digital sectors, will likely ratchet up as we approach the US presidential election. As tensions surrounding Hong Kong die down, we look for evidence of virus containment and a re-opening of the border with China. We remain focused on identifying stocks with mispriced sustainable returns and undergoing positive change. We currently find such opportunities in software, automation, healthcare and insurance.

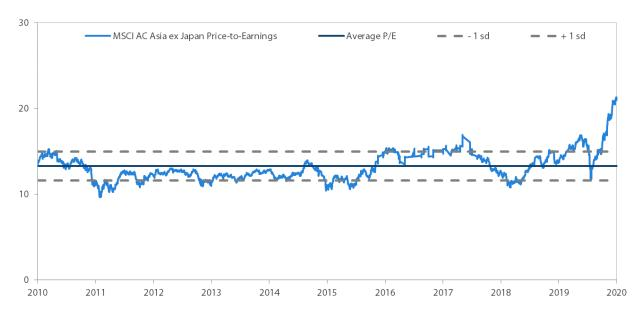
Constructive on India's long-term outlook, selective in ASEAN

India, the world's largest democracy, is likely to continue to grapple with COVID-19, with the seasonal boost from monsoons likely to be "watered down" this year. Still, we are seeing incremental improvement in a number of areas. Despite the short-term economic pain, we remain constructive on India's longer-term outlook premised on the benefits accruing from reforms instituted over the past two years and indeed during the pandemic-response period. We remain constructive on private banks, digital services, logistics and select consumer subsectors.

Similar to India, ASEAN markets have been hit hard by COVID-19 but are gradually recovering from the harsh disruption. Parts of the region, like Vietnam, have emerged from the crisis with a new found reputation for resilience and stability, which augur well for investments relating to the reconfiguration of global supply chains. There are, however, also countries where inadequacy of infrastructure implies a slow road to recovery, while highlighting the opportunities if they can address these shortcomings. The ever-changing political environment and a general lack of structural reforms also restrict our positioning in these markets currently.



Chart 4: MSCI AC Asia ex Japan price-to-earnings



Source: Bloomberg, 31 August 2020. Ratios are computed in USD. The horizontal lines represent the average (the middle line) and one standard deviation on either side of this average for the period shown. Past performance is not necessarily indicative of future performance.

Chart 5: MSCI AC Asia ex Japan price-to-book



Source: Bloomberg, 31 August 2020. Ratios are computed in USD. The horizontal lines represent the average (the middle line) and one standard deviation on either side of this average for the period shown. Past performance is not necessarily indicative of future performance.



Important information: This document is prepared by Nikko Asset Management Co., Ltd. and/or its affiliates (**Nikko AM**) and is for distribution only under such circumstances as may be permitted by applicable laws. This document does not constitute personal investment advice or a personal recommendation and it does not consider in any way the objectives, financial situation or needs of any recipients. All recipients are recommended to consult with their independent tax, financial and legal advisers prior to any investment.

This document is for information purposes only and is not intended to be an offer, or a solicitation of an offer, to buy or sell any investments or participate in any trading strategy. Moreover, the information in this document will not affect Nikko AM's investment strategy in any way. The information and opinions in this document have been derived from or reached from sources believed in good faith to be reliable but have not been independently verified. Nikko AM makes no guarantee, representation or warranty, express or implied, and accepts no responsibility or liability for the accuracy or completeness of this document. No reliance should be placed on any assumptions, forecasts, projections, estimates or prospects contained within this document. This document should not be regarded by recipients as a substitute for the exercise of their own judgment. Opinions stated in this document may change without notice.

In any investment, past performance is neither an indication nor guarantee of future performance and a loss of capital may occur. Estimates of future performance are based on assumptions that may not be realised. Investors should be able to withstand the loss of any principal investment. The mention of individual securities, sectors, regions or countries within this document does not imply a recommendation to buy or sell.

Nikko AM accepts no liability whatsoever for any loss or damage of any kind arising out of the use of all or any part of this document, provided that nothing herein excludes or restricts any liability of Nikko AM under applicable regulatory rules or requirements.

All information contained in this document is solely for the attention and use of the intended recipients. Any use beyond that intended by Nikko AM is strictly prohibited.

Japan: The information contained in this document pertaining specifically to the investment products is not directed at persons in Japan nor is it intended for distribution to persons in Japan. Registration Number: Director of the Kanto Local Finance Bureau (Financial Instruments firms) No. 368 Member Associations: The Investment Trusts Association, Japan/Japan Investment Advisers Association.

United Kingdom and rest of Europe: This document is communicated by Nikko Asset Management Europe Ltd, which is authorised and regulated in the United Kingdom by the Financial Conduct Authority (the FCA) (FRN 122084). This document constitutes a financial promotion for the purposes of the Financial Services and Markets Act 2000 (as amended) (FSMA) and the rules of the FCA in the United Kingdom, and is directed at professional clients as defined in the FCA Handbook of Rules and Guidance.

United States: This document may not be duplicated, quoted, discussed or otherwise shared without prior consent. Any offering or distribution of a Fund in the United States may only be conducted via a licensed and registered broker-dealer or a duly qualified entity. Nikko Asset Management Americas, Inc. is a United States Registered Investment Adviser.

Singapore: This document is for information to institutional investors as defined in the Securities and Futures Act (Chapter 289), and intermediaries only. Nikko Asset Management Asia Limited (Co. Reg. No. 198202562H) is regulated by the Monetary Authority of Singapore. **Hong Kong:** This document is for information to professional investors as defined in the Securities and Futures Ordinance, and intermediaries only. The contents of this document have not been reviewed by the Securities and Futures Commission or any regulatory authority in Hong Kong. Nikko Asset Management Hong Kong Limited is a licensed corporation in Hong Kong.

Australia: This document is issued in Australia by Nikko AM Limited (ABN 99 003 376 252, AFSL 237563). It is for the use of wholesale clients, researchers, licensed financial advisers and their authorised representatives only.

New Zealand: This document is issued in New Zealand by Nikko Asset Management New Zealand Limited (Company No. 606057, FSP22562). It is for the use of wholesale clients, researchers, licensed financial advisers and their authorised representatives only.

Kingdom of Bahrain: The document has not been approved by the Central Bank of Bahrain which takes no responsibility for its contents. No offer to the public to purchase the Strategy will be made in the Kingdom of Bahrain and this document is intended to be read by the addressee only and must not be passed to, issued to, or shown to the public generally.

Kuwait: This document is not for general circulation to the public in Kuwait. The Strategy has not been licensed for offering in Kuwait by the Kuwaiti Capital Markets Authority or any other relevant Kuwaiti government agency. The offering of the Strategy in Kuwait on the basis a private placement or public offering is, therefore, restricted in accordance with Decree Law No. 7 of 2010 and the bylaws thereto (as amended). No private or public offering of the Strategy is being made in Kuwait, and no agreement relating to the sale of the Strategy will be concluded in Kuwait. No marketing or solicitation or inducement activities are being used to offer or market the Strategy in Kuwait.

Kingdom of Saudi Arabia: This document is communicated by Nikko Asset Management Europe Ltd (Nikko AME), which is authorised and regulated by the Financial Services and Markets Act 2000 (as amended) (FSMA) and the rules of the Financial Conduct Authority (the FCA) in the United Kingdom (the FCA Rules). This document should not be reproduced, redistributed, or sent directly or indirectly to any other party or published in full or in part for any purpose whatsoever without a prior written permission from Nikko AME.

This document does not constitute investment advice or a personal recommendation and does not consider in any way the suitability or appropriateness of the subject matter for the individual circumstances of any recipient. In providing a person with this document, Nikko AME is not treating that person as a client for the purposes of the FCA Rules other than those relating to financial promotion and that person will not therefore benefit from any protections that would be available to such clients.

Nikko AME and its associates and/or its or their officers, directors or employees may have or have had positions or material interests, may at any time make purchases and/or sales as principal or agent, may provide or have provided corporate finance services to issuers or may provide or have provided significant advice or investment services in any investments referred to in this document or in related investments. Relevant confidential information, if any, known within any company in the Nikko AM group or Sumitomo Mitsui Trust Holdings group and not available to Nikko AME because of regulations or internal procedure is not reflected in this document. The investments mentioned in this document may not be eligible for sale in some states or countries, and they may not be suitable for all types of investors.

Oman: The information contained in this document nether constitutes a public offer of securities in the Sultanate of Oman as contemplated by the Commercial companies law of Oman (Royal decree 4/74) or the Capital Markets Law of Oman (Royal Decree80/98, nor does it constitute an offer to sell, or the solicitation of any offer to buy non-Omani securities in the Sultanate of Oman as contemplated by Article 139 of the Executive Regulations to the Capital Market law (issued by Decision No. 1/2009). This document is not intended to lead to the conclusion of any contract of whatsoever nature within the territory of the Sultanate of Oman.

Qatar (excluding QFC): The Strategies are only being offered to a limited number of investors who are willing and able to conduct an independent investigation of the risks involved in an investment in such Strategies. The document does not constitute an offer to the public and should not be reproduced, redistributed, or sent directly or indirectly to any other party or published in full or in part for any purpose whatsoever without a prior written permission from Nikko Asset Management Europe Ltd (Nikko AME). No transaction will be concluded in your jurisdiction and any inquiries regarding the Strategies should be made to Nikko AME.

Asian Equity Monthly



United Arab Emirates (excluding DIFC): This document and the information contained herein, do not constitute, and is not intended to constitute, a public offer of securities in the United Arab Emirates and accordingly should not be construed as such. The Strategy is only being offered to a limited number of investors in the UAE who are (a) willing and able to conduct an independent investigation of the risks involved in an investment in such Strategy, and (b) upon their specific request.

The Strategy has not been approved by or licensed or registered with the UAE Central Bank, the Securities and Commodities Authority or any other relevant licensing authorities or governmental agencies in the UAE. This document is for the use of the named addressee only and should not be given or shown to any other person (other than employees, agents or consultants in connection with the addressee's consideration thereoft

No transaction will be concluded in the UAE and any inquiries regarding the Strategy should be made to Nikko Asset Management Europe Ltd. **Republic of Korea:** This document is being provided for general information purposes only, and shall not, and under no circumstances is, to be construed as, an offering of financial investment products or services. Nikko AM is not making any representation with respect to the eligibility of any person to acquire any financial investment product or service. The offering and sale of any financial investment product is subject to the applicable regulations of the Republic of Korea. Any interests in a fund or collective investment scheme shall be sold after such fund is registered under the private placement registration regime in accordance with the applicable regulations of the Republic of Korea, and the offering of such registered fund shall be conducted only through a locally licensed distributor.