

INITIATIVES FOR A BUSINESS MANAGEMENT STRUCTURE THAT PURSUES THE BEST INTERESTS OF CUSTOMERS (FY2023)

Nikko Asset Management Co., Ltd. May 31, 2024

CONTENTS

Introduction JFSA's Principles for Customer-Oriented Business Conduct

[Principle 1, 2] (Page 4)

[Principle 2 & (Note)] (Page 6)

[Principle 2 & (Note)] (Page 7)

[Principle 2 & (Note)] (Page 7)

[Principle 2 & (Note)] (Page 8)

[Principle 2 & (Note)] (Page 9)

[Principle 2 & (Note)] (Page 12)

[Principle 5 & (Note 1)] (Page 14)

[Principle 5 (Note 1) & Principle 6

[Principle 4] (Page 13)

(Note 3) (Page 14)

[Principle 2 & (Note)] (Page 10-11)
[Principle 2 & (Note)] (Page 12)

(Principle 4 & Principle 5 (Note 1) (Page 13)

- 1. Activities for individual clients
- 1.1. Total AUM of Japan-domiciled publicly offered funds (including ETFs and MRFs)
- 1.2. Initiatives for cumulative investment including cumulative Nippon Individual Savings Accounts (NISA)
- 1.3. Expected Average holding periods of top ten funds for AUM
- 1.4. AUM and number of asset-building funds (publicly offered equity funds excluding ETFs; annual or semi-annual annual account settlement)
- 1.5. Fund Efficiency Initiatives
- 1.6. Change in distribution pattern for medium- and long-term investment: composition of Japan-domiciled publicly offered funds
- 1.7. Risk/return features of Nikko AM's key funds
- 1.8. Sharpe ratios of major funds
- 1.9. Investor returns of major funds (periods since launch)
- 1.10. Fee transparency
- 1.11. Response to one-product-many-prices issue for funds linked to the same benchmark
- 1.12. Easy-to-understand provision of important information to clients
- 1.13. Provision of suitable services to clients
- 1.14. Provision of neutral information for investment decisions
- 1.15. Number of seminars held
- 1.16. Number of fund awards won

2. Activities for corporate clients

- 2.1. Stewardship Activities
- 2.2. Engagement results
- 2.3. Voting track record
- 2.4. ESG initiatives as an Institutional Investor

nikko am Nikko Asset Management

CONTENTS

3. Appropriate management of conflicts of interest

4. ESG Initiatives as a Firm
4.1. Governance
4.1.1. Management governance
4.1.2. Voting rights governance
4.1.3. Fund governance
4.1.4. Appropriate frameworks for motivating employees

- 4.2. Environmental
- 4.3 Social

In conclusion

[Principle 3 & (Note)] (Page 23)

[Principle 7 & (Note)] (Page 25)



Introduction (Principles for Customer-Oriented Business Conduct Principle 1 & Principle 2)

At Nikko Asset Management ("Nikko AM"), we regard acting in the best interests of the customers who entrust us with their assets as our primary mission. This means that we attach the highest importance to fiduciary and ESG principles in our corporate philosophy and business activities.

In view of Nikko AM's status as a responsible institutional investor, we also position Environment, Society and Governance ("ESG") assessments and stewardship activities at the heart of our investment process. With this in mind, we strive constantly to help investee firms to enhance their long-term corporate value and to help society grow sustainably.

Nikko AM is a dedicated maker of a diverse range of funds and investment products intended to deliver various investment methods to a broad range of investors, from individuals to institutions. As such, we are responsible for helping our clients to build and manage their assets by considering how to provide them with investment products they feel they can support, looking into ways of enhancing our ability to manage those products, and putting our ideas into practice.

This report provides specific examples of our initiatives, as well as voluntary indicators to measure their impact, in the year from April 2023 to March 2024 (including the latest information at the time this report was prepared).

Nikko AM agrees with the JFSA's publicly released Principles for Customer-Oriented Business Conduct (including revisions). In order to ensure that we put the best interests of our clients first in our business operations, we have formulated and publicly released our Corporate Missions and Fiduciary & ESG Principles, which we review periodically. We have also been releasing regular updates on our initiatives since 2017.

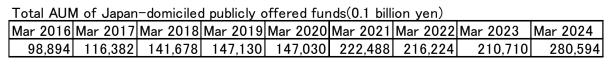


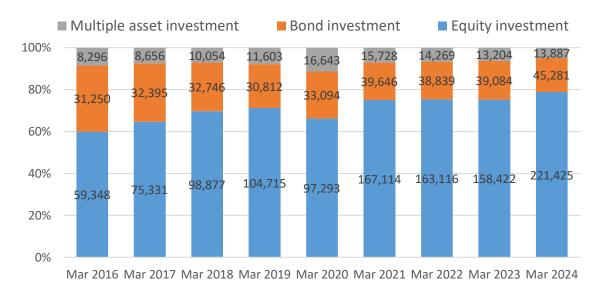
1. Activities for individual clients

As an asset management company, our paramount mission is to be useful to our customers in their medium-to long-term asset building. Realizing this mission is not just a case of delivering strong investment management outcomes, however. We also need to put a great deal of effort into every aspect of our services, including understandably and simply imparting accurate knowledge of investment management and the products we offer, proactively delivering timely and appropriate information on market trends from a neutral standpoint to help customers make investment decisions, providing products that are suitable for medium-to long-term investment that serves customer needs, and helping customers to manage risks.

Our initiatives in this area, together with the results we have delivered to date, are detailed below.

1.1. Total AUM of Japan-domiciled publicly offered funds (including ETFs and MRFs)





We consider our investment division as a team of professionals in which fund managers and analysts forge their own career paths. We also employ an appraisal/compensation structure that emphasizes medium- and long-term investment performance. This is supported by a global system we have introduced to retain key fund managers.

Out of the total assets in the publicly offered funds that we manage on behalf of our customers (as of March-end 2024), equity investment funds accounted for 79%, bond investment funds (including MRFs) accounted for 16%, and multiple asset investment funds/other funds accounted for 5% of the total.

1.2. Initiatives for cumulative investment including cumulative Nippon Individual Savings Accounts (NISA) (Principles for Customer-Oriented Business Conduct principle 2 & [Note])

In order to meet cumulative investment needs, in addition to cumulative NISAs, we also promote the use of defined contribution plans, personal defined contribution pension plans and general accounts. Through these products, we advocate long-term, cumulative and diversified investments to those who wish to build up their assets. We also provide assistance to distributors for cumulative investment initiatives by not only providing products but also creating and offering a variety of support tools.

We have now registered eleven of our funds qualified for the cumulative NISA quota (Tsumitate NISA).

In addition, we emphasise the importance of using cumulative investment as a highly effective way of enhancing investor returns in forums such as product strategy seminars for distributors.

Registered our lunds for engibility in the cumulative NISA quota
Nikko DC J Growth
Listed Index Fund US Equity (S&P500)
Listed Index Fund World Equity (MSCI ACWI) ex Japan
Listed Index Fund International Developed Countries Equity (MSCI-KOKUSAI)
Listed Index Fund International Emerging Countries Equity (MSCI EMERGING)
Tracers Global Triple Fund (Grown-ups' Balance)
Tracers MSCI All Country Index (World Equity)
Ni-Tsumi Index Wrap Global 10 Indices (Stable Growth Type)
Ni-Tsumi Index Wrap Global 10 Indices (Equal Weight Type)
Index Fund Emerging Equity
Index Fund NY Dow 30 (American Equity)

Registered our funds for eligibility in the cumulative NISA quota

(Note) As of April 25th 2024



1.3. Expected Average holding periods of top ten funds for AUM (Principles for Customer-Oriented Business Conduct principle 2 & [Note])

Rank	Fund name	Expected average holding period (years)	AUM (JPY 100M)	Fund investment universe/type
1	Global Robotics Equity Fund (Semi-annual Settlement Type)	5.58	5,357	Foreign equity/active
2	Global Robotics Equity Fund (Annual Settlement Type)	4.91	4,508	Foreign equity/active
3	Global Prospective Fund	8.07	3,931	Foreign equity/active
4	Global Exponential Innovation Fund	9.81	3,792	Foreign equity/active
5	Digital Transformation Equity Fund	4.36	3,095	Foreign equity/active
6	Nikko Index Fund 225	2.00	2,977	Japanese equity/passive
7	Smart Five (Monthly Settlement Type)	8.41	2,908	Balanced
8	Nikko LaSalle Global REIT Fund (Monthly Dividend Payment Type)	6.67	2,705	Global REIT/active
9	Nikko Triple Fund (Property Bond Equity) Monthly Dividend Payment Type	5.26	2,696	Balanced
10	Nikko Index Fund International Stock No Hedge (DC)	5.85	2,176	Foreign equity/passive

* Expected average holding period is theoretical calculated by "annual average AUM ÷ annualized redemption amount" (calculation period is fiscal year 2023).

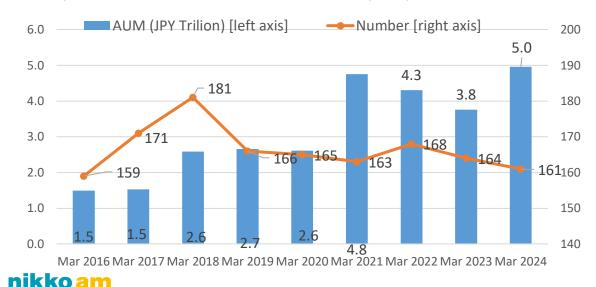
The figure is different from the actual average holding period of the investor.

* Funds with very small redemption amount compared with the subscription amounts or AUM may result in longer period than the actual holding period.

* AUM as of March-end,2024.Top 10 AUM funds excluding ETF and MRF.

Nikko Asset Management

1.4. AUM and number of asset-building funds (annual or semi-annual annual account settlement) (Principles for Customer-Oriented Business Conduct principle 2 & [Note])



As an asset management company, our paramount mission is to be useful to our customers in their medium-to long-term asset building. The asset management business is one in which firms can only grow if they also grow their customers' assets. We are therefore increasing the number of publicly offered equity funds that are suitable for long-term asset building (excluding ETFs; annual or semiannual annual account settlement). As of March 2024, we have 161 such funds at Nikko AM with a total AUM of approximately JPY 5.0 trillion.

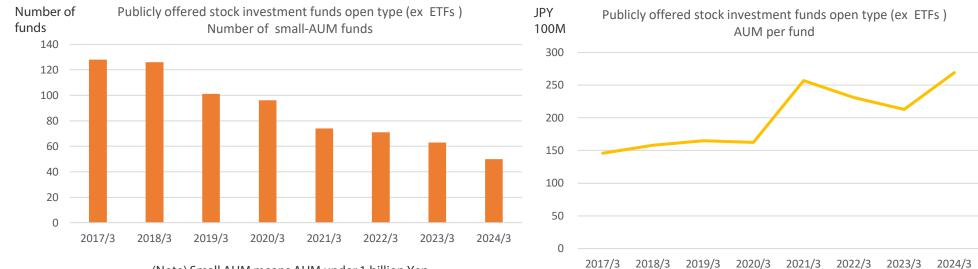
1.5. Fund Efficiency Initiatives (Principles for Customer-Oriented Business Conduct principle2 & [Note])

We believe that it is imperative for asset managers to constantly develop and manage more attractive and effective products for investors. We strive to achieve this goal through constant efforts to enhance our fund lineups and to expand AUM. However, it is also true that some of our funds have small AUMs. Funds with smaller AUMs cost more to manage than other funds and are less likely to realize the investment policies set out in their investment prospectuses or trust deeds, making it harder to deliver the sustained medium- and long-term investment performances that customers expect.

At Nikko AM, we address this by not only terminating smaller funds once they reach maturity but also terminating them early by shortening their trust periods based on legally stipulated procedures.

We carried out terminations of 27 publicly offered funds in the year from April 2023 to March 2024 and gained the agreement of beneficiaries for the early termination of one of them.

These efforts are essential ways for us to maintain the strength of our funds' product attributes and to deliver strong investment performances. We firmly believe that the effective allocation of human resources is the key to delivering medium- and long-term profits to investors.

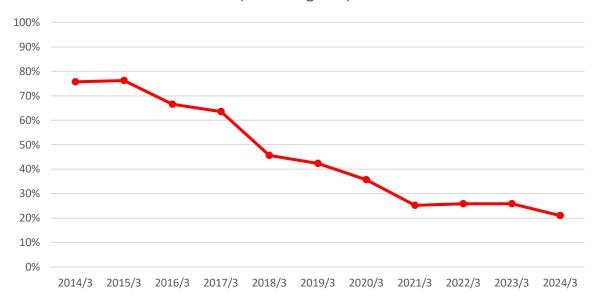


⁽Note) Small AUM means AUM under 1 billion Yen.



1.6. Change in distribution pattern for medium- and long-term investment: composition of Japan-domiciled publicly offered funds (Principles for Customer-Oriented Business Conduct principle 2 & [Note])

Ratio of monthly dividend funds in open-end equity typed funds (excluding ETF)



The ratio of publicly offered funds (excluding ETFs) that pay out monthly dividends is falling and stood at 21% as of March 2024.



1.7. Risk/return features of Nikko AM's key funds (Principles for Customer-Oriented Business Conduct principle 2 & [Note])

Procedures for selecting Nikko AM's key funds

1. Rank Nikko AM's publicly offered funds (excluding money funds, ETFs and index funds) as of March-end 2024).

2. If there are multiple series funds among the top funds for AUM, use the funds with the largest AUMs.

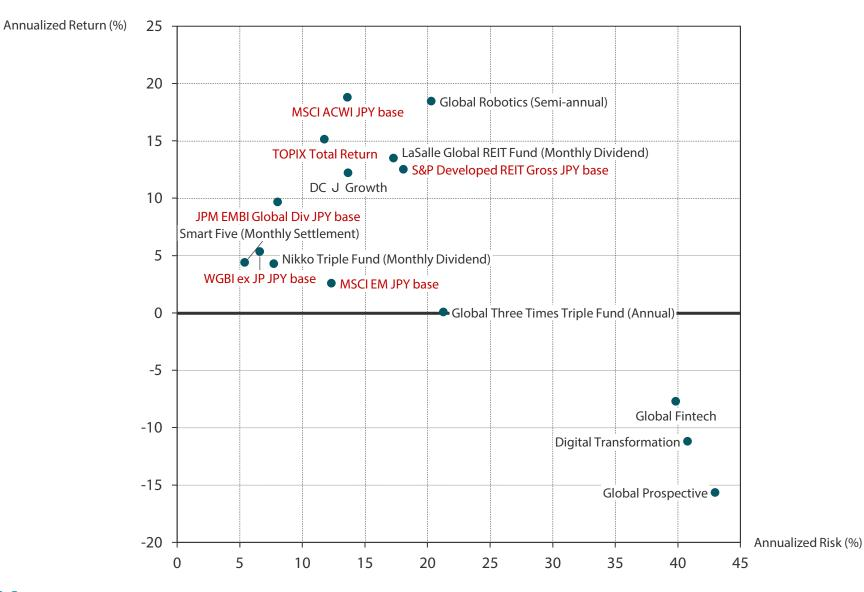
3. For the relevant period, we selected the 10 funds in the below chart as Nikko AM's key funds (excluding funds that have less

than a year to maturity) as of March-end 2024.

	Fund name	AUM(JPY100M) As of 2024 Mar-end	Launch date	Asset Class	Risk/Return Abbreviated name on profile
1	Global Robotics Equity Fund (Semi-annual Settlement Type)	5,357	Aug-15	Foreign equity	Global Robotics (Semi-annual)
2	Global Prospective Fund	3,792	Jun-19	Foreign equity	Global Prospective
3	Global Exponential Innovation Fund	3,095	Apr-21	Foreign equity	* Graph not shown because the investment period is less than 3 years
4	Digital Transformation Equity Fund	2,696	Jul-20	Foreign equity	Digital Transformation
5	Smart Five (Monthly Settlement Type)	3,931	Jul-13	Balanced	Smart Five (Monthly Settlement)
6	Nikko LaSalle Global REIT Fund (Monthly Dividend Payment Type)	2,705	Mar-04	Global REIT	LaSalle Global REIT Fund (Monthly Dividend)
7	Nikko Triple Fund (Property Bond Equity) Monthly Dividend Payment Type	2,908	Aug-03	Balanced	Nikko Triple Fund (Monthly Dividend)
8	Global Three Times Triple Fund (Annual Settlement Type)	1,729	Oct-18	Balanced	Global Three Times Triple Fund (Annual)
9	Global Fintech Equity Fund	1,482	Dec-16	Foreign equity	Global Fintech
10	Nikko DC J Growth	904	Oct-01	Japanese equity	DC J Growth



1.7. Risk/return features of Nikko AM's key funds (Principles for Customer-Oriented Business Conduct principle 2 & [Note]





1.8. Sharpe ratios of major funds (As of March-end 2024) (Principles for Customer-Oriented Business Conduct principle 2 & [Note])

		past 1 year			past 3 years			ſS
		A	В	A/B		A	В	A/B
	Fund name	Excess Return (Annualized)	Standard Deviation	Sharpe Ratio		Excess Return (Annualized)	Standard Deviation	Sharpe Ratio
1	Global Robotics Equity Fund (Semi-annual Settlement Type)	39.79%	18.69%	2.13		19.11%	20.33%	0.94
2	Global Prospective Fund	48.79%	45.23%	1.08		-7.76%	42.99%	-0.18
3	Global Exponential Innovation Fund	44.93%	41.44%	1.08		-	-	-
4	Digital Transformation Equity Fund	60.35%	39.21%	1.54		-3.48%	40.80%	-0.09
5	Smart Five (Monthly Settlement Type)	10.50%	5.93%	1.77		4.44%	5.41%	0.82
6	Nikko LaSalle Global REIT Fund (Monthly Dividend Payment Type)	23.30%	15.59%	1.49		14.18%	17.31%	0.82
7	Nikko Triple Fund (Property Bond Equity) Monthly Dividend Payment Type	17.79%	7.55%	2.36		4.48%	7.74%	0.58
8	Global Three Times Triple Fund (Annual Settlement Type)	19.81%	18.83%	1.05		2.34%	21.29%	0.11
9	Global Fintech Equity Fund	62.80%	36.80%	1.71		-0.03%	39.85%	-0.00
10	Nikko DC J Growth	32.87%	12.02%	2.73		12.49%	13.67%	0.91

1.9. Investor returns of major funds (periods since launch)

(Principles for Customer-Oriented Business Conduct principle2 & 【Note】)

	Fund name	Investor Return (Annualized)	NAV Return (Annualized)
1	Global Robotics Equity Fund (Semi-annual Settlement Type)	15.04%	17.57%
2	Global Prospective Fund	3.60%	7.77%
3	Global Exponential Innovation Fund	-10.61%	-11.71%
4	Digital Transformation Equity Fund	-6.85%	-2.72%
5	Smart Five (Monthly Settlement Type)	3.50%	3.93%
6	Nikko LaSalle Global REIT Fund (Monthly Dividend Payment Type)	9.49%	5.97%
7	Nikko Triple Fund (Property Bond Equity) Monthly Dividend Payment Type	1.62%	5.19%
8	Global Three Times Triple Fund (Annual Settlement Type)	4.87%	6.91%
9	Global Fintech Equity Fund	14.41%	14.86%
10	Nikko DC J Growth	11.73%	7.41%

*Please note that the rate of increase / decrease in NAV is theoretically calculated assuming dividend (before tax) was reinvested.



1.10. Fee transparency (Principles for Customer-Oriented Business Conduct Principle 4 & Principle 5 [Note 1])

Given that we develop funds, we are naturally obligated to provide clients with detailed and easy-to-understand explanations of fees and other such costs. At Nikko AM, we provide this information in delivery prospectuses to enable clients to compare our many publicly offered funds. In some cases, we also include figures such as the amount of fees payable for each JPY 1 million purchase in sales materials for distributors to enable them to provide more detailed explanations to retail clients.

Furthermore, our investment reports include details of costs per unit and total expense ratios.

In addition to linking expenses and other information to important information sheets prepared and presented by distributors, we started including total expense ratios in delivery prospectuses in February 2024. We will continue our constant efforts to provide correct information to individual customers in an easy-to-understand manner.

Fund-specific details of our activities to address Principle 4 can be found on our website.

1.11. Response to one-product-many-prices issue for funds linked to the same benchmark (Principles for Customer-Oriented Business Conduct Principle 4)

We continue to consider which funds should be reviewed in terms of management fee levels in view of the product attributes of each fund and industry conditions.



1.12. Easy-to-understand provision of important information to clients (Principles for Customer-Oriented Business Conduct Principle 5 & 【Note 1】)

As a developer of funds, Nikko AM discloses information on product risks, product characteristics, target market trends, and costs such as fees for each of its funds in distributor materials and prospectuses. Based on our belief that ongoing follow-up work after making a sale is an important responsibility of fund developers, we also provide information on matters including trends in target markets and their impact on funds in materials such as spot reports, videos and dedicated websites using simple expressions, pictures and charts. We obtain this kind of information on market trends and product attributes directly from investment managers (including investment advisors) and believe that it is important to disclose negative information as well as positive news to clients if we deem it important.

Fund-specific details of our activities to address Principle 5 can be found on our website.

1.13. Provision of suitable services to clients (Principles for Customer-Oriented Business Conduct Principle 5 【Note 1】 & Principle 6 【Note 3】)

Since 2021, we have been identifying the target client types for each of our publicly offered funds based on product risks and client risk tolerance levels. We have also developed a framework for coordinating the information we disclose with the information provided by the distributors of each fund.

Please contact distributors of Nikko AM's funds for details.



Main investment information sources provided as series	Frequency	Content	Additional information
Rakuyomi	Twice weekly	Explains timely market topics in a readable text volume	91 released in FY2023
KAMIYAMA Seconds!	Irregular	Naoki Kamiyama, Chief Strategist, explains market news in just 90 seconds	47 released in FY2023
KAMIYAMA Reports	Irregular	Covers topics that can be used as a reference for investment based on our experience in investment strategy and finance theory	15 released in FY2023
Why should we invest?	Irregular	Introduces tips on how to get your money to work for you successfully, and how to eliminate investment worries	8 released in FY2023
Follow-up Memo	Irregular	Extraordinary reports when major events occur	2 released in FY2023
Weekly Market	Weekly	Helps readers keep up with trends with	53 released in FY2023
Global REIT Weekly	Weekly	latest data on major countries and various markets, including foreign exchange, stock prices, interest rates, REITs and commodities	50 released in FY2023
Market 5 Minutes	Monthly		12 released in FY2023
Data Watch	Weekly	Provides market views from a slightly	12 released in FY2023
Monthly Market	Monthly	longer perspective of one to three	12 released in FY2023
Global Foresight	Quarterly	months with easy-to-understand videos and reports	4 released in FY2023
Nikko AM Newsletter	Irregular		2 released in FY2023
JAPAN in Motion	Monthly	Experts in each field provide information	4 released in FY2023
CHINA INSIGHT	Irregular	on each investment asset and	17 released in FY2023
MLP Monthly	Monthly	investment theme, from timely topics to	12 released in FY2023
Growth potential of high-tech industries	Irregular	medium- to long-term outlooks	16 released in FY2023
What Nikko AM wants you to know about healthy money management	Irregular	Provides key points on the global economy, market trends, and asset management	0 released in FY2023
Gokuyomi	Monthly	Glossary of terms from a newcomer's perspective	4 released in FY2023
Koyomi	Monthly	Short reports from call center	12 released in FY2023

1.14. Provision of neutral information for investment decisions

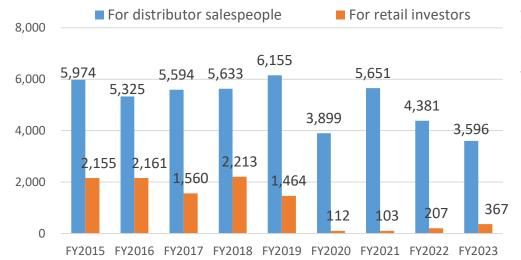
We strive to contribute to the asset building of customers by providing investment information that is as neutral as possible. Under our Fund Academy brand, we provide fundrelated knowledge and information that we judge to be essential, not only to retail investors and distributors but also to noncustomers. In addition to the titles shown in the table, our website contains videos, e-learning documents, simulation tools and other such information sources.

Fund Academy : <u>Nikko AM Fund Academy</u> (nikkoam.com)

Creating Your Future with Mutual Funds : <u>People Looking Forward 20 Years</u> Later Lab.

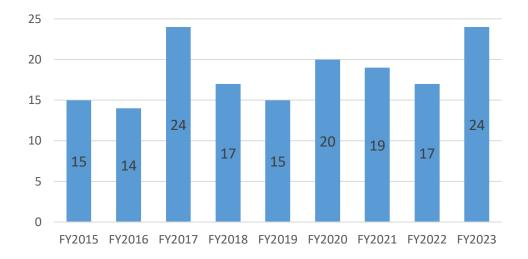


1.15. Seminars held



We deliver our products via channels including the sales teams of the distributors we work with and the internet. The information we provide to retail investors, as well as our efforts to supply appropriate information and training to salespeople, contribute to the final investment decisions made by individuals. The extensive framework we have in place enables us to hold over 4,000 training sessions for salespeople annually. Even under COVID-19, we have in place enables us to hold over 100 seminars for retail investors.

1.16. Number of fund awards won



We work daily to develop products that serve the interests of our customers. In fiscal year 2023, external assessment institutions have given awards to two of our Japanese equity funds, ten of our foreign equity funds, three of our foreign bond funds and six of our balanced funds, three of our other funds, recognising a total of 24 of our funds.

* Aggregation of awards from R&I Fund Awards, Fund of the Year (Former company name Morning Star) and Lipper Fund Awards. After FY2022, the Fund of the Year award is not to be announced.



2. Activities for corporate clients

2.1. Stewardship Activities

We believe that engaging (holding constructive, objective-focused dialogue) with investee firms as well as proactively conducting stewardship activities including proxy voting are extremely important aspects of Nikko AM's responsibilities as a fiduciary trusted by its clients. Furthermore, we see ESG matters as an essential concept in fulfilling our fiduciary duty. We therefore incorporate ESG considerations in all areas of our investment management process and conduct assessments of investees' corporate value that include non-financial information in order to stimulate sustainable growth as well as medium- and long-term corporate value improvements. The results of these assessments are also reflected in our investment decisions.

2.2. Engagement results

In FY2023, we engaged with many companies as in the previous year. During engagement, we examined publicly available information on the companies to understand the essential issues in advance, shared the issues we had identified with the companies, and encouraged them to take action to resolve them. To improve the effectiveness of our engagement activities, we revised our key ESG themes (by expanding them from three to six), revised our voting standards in response to changes in the social environment, and participated in various initiatives to acquire ESG knowledge.

See page 18 for information on progress management for issues identified through the engagement activities with companies.



Issues Handled in Issue Management Platform

(Issue progress management)

Issues identified in engagement are monitored on the issue progress platform. As of end-March 2024, there were 356 companies and 605 issues managed on the platform. Progress on these issues is analysed annually to assist in planning for the next fiscal year.

In FY2023, the Fixed Income Fund Management Department began using the platform, which was already in use by the Equity Fund Management Department and the Japan Sustainable Investment Department.





2.3. Voting track record

1. Company-generated proposals (July 2022– June 2023)

Proposal	Proposal				
		Yea	Nay	Subtotal	Nay ratio
	Election/dismissal of directors	14,641	3,402	18,043	18.9%
	(Reference) Number of companies	1,069	1,189	2,258	52.7%
Proposal on company	Election/dismissal of corporate auditors	1,792	261	2,053	12.7%
	(Reference) Number of companies	739	207	946	21.9%
	Selection of accounting auditors	86	0	86	0.0%
Droposal on everytive remuneration	Executive remuneration	641	62	703	8.8%
Proposal on executive remuneration	Retirement benefit payments	15	65	80	81.3%
	Appropriation of surpluses	1,350	89	1,439	6.2%
Proposal on capital policy	Restructuring	51	3	54	5.6%
	Introduction, update, abolition of takeover defense measures	1	81	82	98.8%
	Other proposals on capital policy	71	2	73	2.7%
Partial revision to articles of incorporation		711	42	753	5.6%
Other		0	0	0	0.0%
Тс	tal	19,359	4,007	23,366	17.1%

2. Shareholder proposals (July 2022– June 2023)

Proposal		July 2022 - Jun	e 2023		
		Yea	Nay	Subtotal	Nay ratio
	Election/dismissal of directors	24	58	82	29.3%
	(Reference) Number of companies	0	0	0	0.0%
Proposal on company	Election/dismissal of corporate auditors	1	1	2	50.0%
	(Reference) Number of companies	0	0	0	0.0%
	Selection of accounting auditors	0	0	0	0.0%
Proposal on executive remuneration	Executive remuneration	5	16	21	23.8%
Proposal of executive refinitieration	Retirement benefit payments	0	0	0	0.0%
	Appropriation of surpluses	3	29	32	9.4%
Proposal on capital policy	Restructuring	0	0	0	0.0%
	Introduction, update, abolition of takeover defense measures	2	0	2	100.0%
	Other proposals on capital policy	1	31	32	3.1%
Partial revision to articles of incorporation		15	213	228	6.6%
Ot	her	0	4	4	0.0%
Тс	otal	51	352	403	12.7%



Exercising Voting Rights

We revise our proxy voting standards annually in view of changes in the environment and the response of companies to engagement. The revisions announced in February 2023 are as follows:

- 1. Appointment of directors (expansion of markets covered by requirements regarding female directors)
- 2. Appointment of outside directors (expansion of requirements regarding attendance at board of directors meetings)
- 3. Appointment of auditors (addition of principle of opposition in cases of misconduct)
- 4. Appointment of auditors (expansion of requirements regarding attendance at board of directors meetings and board of statutory auditors meetings)

5. Shareholder proposals (specification of position on shareholder proposals regarding disclosure of climate change responses)

(Expansion of markets covered by requirements regarding female directors)

The standard requiring the appointment of at least one female director for companies listed on the Prime Market has been in place since 2023. As of 2024, the scope of the target market has been expanded to all markets, and companies outside the Prime Market will also be required to appoint at least one female director. We recognise that ensuring diversity in human resources is essential for companies to respond to future changes in the business environment more effectively. While diversity is necessary at all levels of the company, we believe that ensuring diversity in the board of directors, the forum in which important decisions are made, is an especially important factor in improving the quality of decision-making. In the future, we will consider gradually raising the number of female directors required in view of a government policy requiring companies listed on the Prime Market to have at least 30% female directors by 2030.

(Specifying our position on shareholder proposals regarding disclosure of climate change responses)

We joined the Net Zero Asset Managers initiative (NZAMi) in 2021. The initiative is intended to achieve net zero greenhouse gas emissions in asset management portfolios by 2050 and encourages companies to take action to decarbonise. Based on our belief that disclosure of climate change responses as part of that process is an important way of enhancing corporate value, at the June 2023 general meetings of shareholders, we voted in favor of many shareholder proposals that called for disclosure of climate change responses. We will clearly state our philosophy on this area to ensure that investee companies understand this approach.

We will continue to consider revisions to our proxy voting standards.

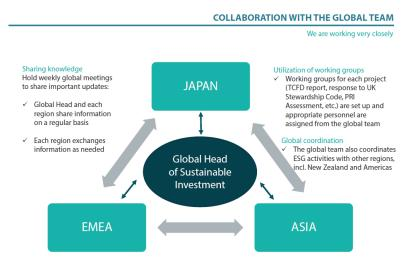


2.4. ESG initiatives as an Institutional Investor

Nikko AM launched the Nikko Eco Fund, which invests in companies with strong environmental initiatives, as Japan's first SRI fund (*) in 1999. We have been incorporating ESG factors in all our investment management process since then based on our view that they contribute to mediumand long-term enterprise value. Furthermore, we consistently introduce innovations in our approach to ensure that we invest responsibly. In fiscal year 2023 we strengthened our investment product offerings that help to address ESG issues with initiatives such as submitting new applications for some of our Japanese equity active funds to be Article 8 funds under the EU's Sustainable Finance Disclosure Regulation (SFDR). We also established our new Japan Sustainable Investment Department in our Japan office April 2023 with the aim of conducting stewardship activities and deepening ESG integration across multiple asset classes. Going forward, the department's mission is to enhance the degree to which ESG issues are addressed for each of our investment products by supporting our various investment management departments' ESG integration efforts. We will also augment our ESG initiatives to ensure that they are of a high quality that meets the expectations of customers around the world. As part of this, we will strengthen coordination among our global offices with our Global Sustainable Investment Team in our Singapore office taking a central role.

Given how essential obtaining ESG knowledge is to engagement, we actively participate in a wide range of initiatives such as CA100+ and the 30% Club. We are working to share the knowledge we acquire from these activities internally and to use it to enhance the quality of our engagement and investment management methods.

* SRI stands for Socially Responsible Investment, which is an approach (method) for investing in companies in which traditional investment criteria (economic aspects of companies) are combined with assessments of companies' environmental and social initiatives (their responsibilities and contributions).



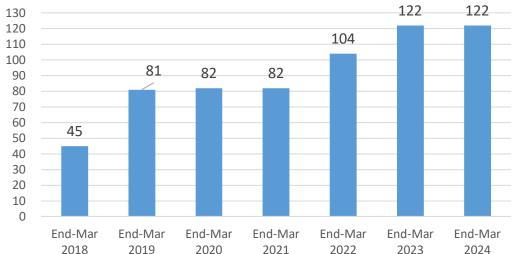


ESG funds

Based on a partial revision (establishment of points to consider regarding ESG funds) of the Comprehensive Guidelines for Supervision of Financial Instruments Business Operators etc., nine of our publicly offered funds were recognised as ESG funds and two funds were classified as non-ESG funds. For the ESG funds, we added ESG-related information to the prospectuses and investment reports, and for the non-ESG funds, we added cautionary notes and changed the fund names in the prospectuses. In addition, we established a framework for ESG assessments and ongoing monitoring in FY2023.



(Other references) Number of accounts utilising risk management tool for institutional investors



Our starting point for institutional investors is to find out our customers' needs, and to work hard to meet those needs. In our sales activities, we then propose products in line with each customer's level of risk tolerance. As a part of these efforts, in December 2017 we launched a tool and used it to start providing support to help our corporate investor customers improve their risk management. As of March-end 2024, the support tool was being used for 122 accounts.

3. Appropriate management of conflicts of interest (Principles for Customer-Oriented Business Conduct Principle 3 & [Note])

Nikko AM's Conflict of Interest Control Policy sets out its approach to conflicts of interest as an asset manager. We impose strict controls on transactions with potential conflicts of interest to prevent unfair harm to client interests based on the policy.

Given that proxy voting is identified in our internal regulations as a form of transaction in which influence is exercised, we take a particularly intensive approach to controlling our proxy voting activities to ensure that they do not unfairly compromise client interests.

Controls on conflicts of interest in our stewardship activities are discussed based on the principle of putting client interests first by our Stewardship and Voting Rights Policy Oversight Committee, whose membership mainly consists of outside directors including its chair.



4. ESG Initiatives as a Firm

As an asset manager engaged in ESG initiatives directed at investee companies, we also believe in the importance of implementing our own ESG activities as a firm.

4.1 Governance

Our role as an asset manager is not only to seek improvements in the governance of investee companies but to continuously ensure that our own governance is at a world-class level. To achieve this, we work on the three governance areas shown below.

4.1.1 Management governance

Our governance framework is distinctive in the Japanese asset management industry for its extremely high levels of independence and transparency. Specifically, our Board of Directors is chaired by an outside director, and as of April 1st 2024, 9 of its 11 members are outside directors, eight of whom are independent directors with no capital relationship with Nikko AM.

In June 2019, we transformed Nikko AM into a company with an Audit and Supervisory Board in order to strengthen the auditing and supervision of our Board of Directors, to further enhance our corporate governance framework and to boost our corporate value. The transition has enabled us to incorporate monitoring-board-style governance in our management, to separate management monitoring from business execution more clearly, and to speed up management decision-making.

Furthermore, in August 2021, the Nomination and Corporate Governance Committee, an advisory committee to the Board of Directors, was reorganized as the Nomination Committee to establish a future-oriented and sustainable management structure to realize our vision of placing the highest priority on client interests and strengthening management capabilities as a global asset management company. Specifically, the committee is led by an independent outside director, and the committee has established a system to carefully discuss management personnel who will lead the Company from various perspectives.

* We continue to discuss the corporate governance functions at the Board of Directors meetings.

4.1.2 Voting rights governance

We established the Stewardship and Voting Rights Policy Oversight Committee in June 2016 as a way of improving transparency in our stewardship activities such as engaging with firms and exercising voting rights as well as strengthening our governance. Drawing the majority of its members from outside the company, the committee is the first such third-party body to be established at a Japanese asset management company. It holds meetings once a quarter in principle and provides a venue for outside committee members to have lively discussions on how Nikko AM exercises its voting rights. The committee held five meetings in FY2023. Please refer to <u>the Appendix (PDF)</u> for details of its activities.



4.1.3 Fund governance

We established the Fund Advisory Board, whose members are also mostly from outside Nikko AM, in September 2017. The Fund Advisory Board meets every quarter in principle. The board has met a total of ten times so far and its outside members The board has held a total of 22 meetings so far (four meetings in FY2023) and its outside members participate in debates at its meetings. Please refer to <u>the Appendix (PDF)</u> for details of its activities.

4.1.4 Appropriate frameworks for motivating employees (Principles for Customer-Oriented Business Conduct Principle 7 & [Note])

Nikko AM has established six values (Stability, Diversity, Focus, Innovation, Teamwork, and Communication) as important indicators that clearly express who we are, what we achieve, and how we work, and that unite all employees including those working globally.

In order to provide the best performance and solutions to our customers over the long term, which is the most important role of an asset management company, we implement various development programs to support each job and level in achieving results through actions based on these "values".

As of FY2021 we enhanced our employee evaluation process by adding efforts to pursue best practice and make improvements (as well as simple compliance with laws, regulations and internal rules, consideration of whether employees have operated appropriately in the interests of clients and stakeholders and have consistently worked to make improvements) as an assessment criterion for all employees. We also introduced a mechanism by which employees' final evaluations are deemed not to meet the required standard if they are found to have any compliance areas that need to be improved, regardless of other evaluation items. We will continue working to ensure that our employees correctly understand these performance criteria.

4.2. Environmental

We are committed to contributing to the sustainability of the environment by reducing our greenhouse gas emissions, creating environmentally friendly workplaces and implementing employee-led environmental initiatives. Considering Nikko AM's status as an asset manager that has agreed to the Task Force on Climate-related Financial Disclosures ("TCFD"), we also understand the importance of promoting awareness of climate change and other such environmental issues in our investment and business activities.



In 2021, we renewed our Environmental Policy regarding Nikko AM's environmental approach in its business operations by expanding its content and extending its coverage beyond the areas that currently attract the most attention.

We regard our setting of a group-wide target for reducing greenhouse gas emissions (including overseas offices) as a particularly important effort in this area. Specifically, we are aiming to reduce our firm-wide greenhouse gas emissions per employee by 40% from the 2019 figure by 2030 (see Note).

The target is based on a measurement of Nikko AM's greenhouse gas emissions coupled with an offsetting process that we established ourselves. For several years, we have been aggregating data on Nikko AM's energy usage and business travel, and having external consultants convert the figures into equivalent greenhouse gas emission figures. These actions demonstrate our ongoing commitment to contributing to environmental sustainability through efforts including the creation of environmentally friendly workplaces, the implementation of employee-led environmental initiatives, and reductions in greenhouse gas emissions.

For office electricity, we purchase green energy contracts or equivalent where available and plan to pursue similar arrangements in all offices. For business travel, we have implemented a process to visualize how our carbon footprint is impacted by requiring international flights to be included in the carbon footprint for international travels.

We offset our calculated greenhouse gas emission figures by purchasing carbon credits through a certified project. Our plan is to develop this initiative further by working to minimise Nikko AM's carbon footprint (i.e., its greenhouse gas emissions) and only offsetting emissions for which a reduction is not possible.

Our efforts will be focused on the two areas that account for most of Nikko AM's carbon footprint: emissions from energy usage in our office buildings and from business travel.

In order to deepen our employees' understanding of environmental issues, we have been operating our Environmental Working Group, in which employees can voluntarily participate, since 2019. The working group discusses themes of interest to Nikko AM and works to improve employee awareness by inviting external experts to deliver talks for online events that are open to all employees.

NAM Group Carbon Footprint	2019	2020	2021	2022	% change on previous year
Total Tonnes CO2 Emissions	5,477.4	1,822.8	1,127.3	1,658.1	-69.7%
Tonnes of CO2 / Employee	5.9	2.1	1.2	1.7	-71.1%

Breakdown of Nikko AM Group Carbon Footprint

*2022 data: full time employees and permanent employees of Nikko AM Group (As of 31 Dec 2022)



(Note) Includes direct / indirect emissions in Scopes 1&2 (fuel combustion and consumption of purchased electricity), and certain indirect emissions in Scope 3 (transmission & distribution of energy and business travel not included in Scopes 1&2), as defined by the Greenhouse Gas Protocol.

4.3. Social

We strive to enhance social causes, both within the company by supporting a diverse and inclusive environment, and outside of the company through hands-on initiatives and charitable donations.

Establishment of Global D&l Policy

We established our Global D&I Policy in 2021 in order to nourish a culture of diversity and inclusion among employees and underscore Nikko AM's commitment to maintaining that culture. The policy expresses our commitment to strengthening our organisation by developing a sound work environment in which all employees can contribute based on their differences. In addition to ensuring that our corporate culture promotes respect for diversity, we will continue to contribute to the furthering of social causes through other efforts including external charitable activities and donations. We are involved in addressing societal issues from a range of perspectives as part of our efforts to increase our employees' awareness of diversity and inclusion, from acting as a venue for transformation to taking the lead in initiatives.

♦ Increase in ratio of female managers

We recently stepped up our efforts to enable women to thrive at Nikko AM by setting a new target of raising the ratio of female managers throughout the Nikko AM Group, including overseas offices, to 30% by 2030. Clarifying our target for females in managerial positions is intended to enhance the transparency of disclosures on our progress in this area, further expand our efforts to promote career progression for women, and further improve our employees' diversity awareness.

		Apr-21	Apr-22	Apr-23	Apr-24
Women in total workforce	Global	37.1%	37.3%	38.7%	40.1%
	Japan	35.1%	35.8%	36.7%	37.9%
Women in managerial roles	Global	19.4%	20.1%	22.5%	24.9 %
	Japan	16.9%	17.9%	19.8%	22.1%

The ratio of female employees and the ratio of female managers in our company



Sustainability Working Group activities

Nikko AM operates 11 Sustainability Groups in which employees can participate on a voluntary basis. The working group discusses sustainability issues and launches bottom-up sustainability initiatives. In the area of diversity and inclusion, the group addresses matters related to women, people with disabilities, the LGBT community and racial equality. It works with departments such as the Human Resources Department and the General Affairs Department to ensure that as many kinds of employees as possible can thrive at Nikko AM. All groups have a member of senior management appointed as an "executive sponsor" to ensure active involvement and to increase the presence of each group.

\otimes Donations and support activities for charitable organisations

We also support organisations and participate in charitable activities that help to address a variety of societal issues. Employees can directly contribute portions of their monthly wages to charitable causes through our Employee Charity Program, in which the company matches their contributions. Given that we have also considered and provided one-off donations for aid and humanitarian assistance following major disasters, our track record of charitable activities is wide ranging and extends beyond Japan.

Please refer to Nikko AM's 2023 Sustainability Report for more information on our environmental and social initiatives.



In conclusion

Throughout the many changes we have experienced—including changes in the business environment, technological innovations, and growth in financial products—we have consistently striven to act in the best interests of our customers. We strongly believe that continuing to do so is our mission as a firm.

The emergence and global spread of COVID-19 made recent years in which society as a whole and all of our lifestyles went through great changes, and we were forced to transform the way we think about many different aspects of life. We are sure that all of us-including our clients-will continue to face a challenging environment going forward. At Nikko AM, we have been given an even keener awareness of the importance of adapting to different environments by continuing to give clients ways to carry on building their assets as well as enabling them to continue investing for their long-term goals regardless of short-term turmoil in the market.

We will continue to ensure that Nikko AM earns the trust of customers and attracts praise for its performance by fostering investment management innovation, developing products that fully serve the interests of customers, and strengthening our corporate governance.

